Award-winning journalism from the only newspaper dedicated to further education and skills



FREE WITH ISSUE





Sigh of relief across the sector - but devil will be in the detail, warn senior figures

Budget announcements

Mee

Core adult skills budget protected at £1.5bn Extension of FE loans to 19-23s New apprenticeship body and levy to raise £3bn 16-19 funding rate unchanged Sixth form colleges get academy VAT pass

Budget questions

£360m BIS savings for adult non-participation Restructuring and devolution Future of UKCES and SFA £160m DfE savings for 16-19 provision Are academy sixth form colleges exempt from area reviews?

COMPLIANCE WORK' ON TOPSLICE DECLARATION BREACHES PAGE 5





Call 0114 227 0500 www.nocn.org.uk 🦅 @nocn1 📑 nocn1

FIRST ILP SHORT

NESTED INSPECTION





Budget news and analysis on pages 2, 3, 6 & 13

PAGE12

EDITION 156

FE WEEK TEAM

Editor:	Chris Henwood
Head designer:	Nicky Phillips
Designer:	Russell Hardman
Sub editor:	Paul Offord
Reporters:	Alix Robertson
	Billy Camden
	Jude Burke
	Rebecca Jones
Photographer:	Ellis O'Brien
Financials:	Helen Neilly
	Victoria Boyle
Sales manager:	Hannah Smith
Sales executive:	Felicia Byrne
Administration:	Frances Ogefere Dell
Contributors:	Mike Farmer
	Graham Taylor
	Johanna Rudd

Managing director: Shane Mann

And tweet us your thoughts @feweek or with the #feweek

Sandra McNally

Contact the editor

Please inform the FE Week editor of any errors or issues of concern regarding this publication.

Email chris.henwood@feweek.co.uk with Error/Concern in the subject line. Please include the page number and story headline, and explain what the problem is.

SUBSCRIBE

For an annual subscription to FE Week for ust £75 visit www.feweek.co.uk and click on subscribe' at the top of the page. www.feweek.co.uk

ADVERTISE WITH US

If you are interested in placing a product or job advert in a future edition please click on the 'advertise' link at the top of the page on feweek.co.uk or contact:

E: hannah.smith@feweek.co.uk T: 020 81234 778

Disclaimer

FE Week is owned and published by Lsect Ltd. The views expressed within the publication are those of the authors named, and are not necessarily those of FE Week. Lsect Ltd or any of its employees. While we try to ensure that the information we provide is correct, mistakes do occur and we cannot

guarantee the accuracy of our material. The design of the printed newspaper and of the website is copyright of Lsect Ltd and material from the newspaper should not be reproduced without prior permission. If you wish to reproduce an article from either the printed paper or the website, both the article's author and FE Week must be referenced (to not do so would be an infringement on copyright). Lsect Ltd is not responsible for the content of any external internet sites linked to.

Please address any complaints to the editor. We are fully committed to the Press Complaints Commission's Code of Practice. If you have a complaint which cannot be resolved by the editor, write to the Press Complaints Commission, Halton House, 22–23 Holborn, London EC1N 2JD

Learning & Skills Events, Consultancy and Training Ltd 161-165 Greenwich High Road London SE10 8JA T: 020 8123 4778 E: news@feweek.co.uk

Reviews question over VAT move

@PAULOFFORD PAUL.OFFORD@FEWEEK.CO.UK

NEWS

Sixth Form College (SFC) leaders were today in the dark about whether Chancellor George Osborne's announcement they could become academies to escape VAT would also allow them to escape post-16 area reviews.

Mr Osborne announced during his Budget speech that the government would allow SFCs to become academies "so they no longer have to pay VAT".

It was welcomed by the Sixth Form Colleges' Association (SFCA), which recently led a campaign backed by more than 18,000 people who signed a petition calling for an end to the anomaly of SFCs having to pay VAT, while schools and academies get a refund on the 20 per cent tax.

However, the Department for Education (DfE) declined to confirm to FE Week whether SFCs that gained academy status would be exempt from post-16 education and training area reviews.

A DfE spokesperson would only say that "further details will be clarified in due course".

James Kewin, deputy chief executive of the SFCA, said: "We understand the area review process will be the means by which applications for academy status will be considered."

He added this would introduce "a degree of urgency to the process, as some SFCs are already half-way through their area review. "Many SFCs are interested in academy

status and we welcome the decision," he added

The first wave of area reviews launched since September for Sussex Coast, West Yorkshire, Tees Valley, Sheffield City, Solent, Birmingham and Solihull, and Greater Manchester, involve 33 SFCs and 50 general FE colleges — but no schools.

David Igoe, SFCA chief executive, who will be standing down early next year, said he did not think there would be a danger of SFCs losing their identities as part of academy chains.

"I think that in many cases SFCs will be the lead instigators with local schools, so they will, for example, keep their names."

He added: "If the Chancellor wanted to give us a Christmas present then he succeeded. These concessions were on my personal wish list to achieve before I hang up my boots at the end of March.'

The DfE spokesperson said allowing SFCs to join existing or start new academy chains would "help drive up standards and improve efficiency of 16 to 19 education institutions".



Igoe further reflecting on the VAT announcement

FE WEEK NEWS IN BRIEF

Condition funding survey

Providers that failed to comply with the condition of funding rule have until the end of today (November 30) to tell the Education Funding Agency how they plan to be compliant.

Its survey of providers who failed to enrol 16 to 18-year-olds without at least a grade C in GCSE English and maths back onto the subjects is closing.

A link to the survey, which also asks for reasons behind the non-compliance in 2014-15, are available on gov.uk.

MPs support funding EDM

An early day motion from Conservative MP Sir Peter Bottomley calling for 16 to 18 education funding to be the same as for 14 to 16-year-olds has won cross-party support — from six MPs. Four Labour MPs, along with one each from the Ulster Unionist Party and the Social Democratic and Labour Party, had signed up to the Worthing West MP's motion at the time of going to press. It was submitted on November 20.

Loan application figures

The number of FE loan applications for October was 6,400 — bringing the total for this academic year to 51.750

The latest figures, published on Thursday (November 26), show most applications (4,270) in October were for level three diplomas, which also had the most applications from the start of 2015/16 at 25.190.

The lowest number for the month was 50 for A-levels, and the lowest for the year was 230 for level four certificates.

Employer engagement hopes with £3bn levy

@PAUL OFFORD PAUL.OFFORD@FEWEEK.CO.UK

Sector leaders have reacted positively after Chancellor George Osborne fleshed out how the new apprenticeship levy on large firms would raise £3bn a-vear.

Mr Osborne confirmed that from April 2017 employers would have to pay 0.5 per cent of their pay roll costs towards the levy — offset by a £15,000 allowance meaning that most employers would not have to pay.

"I am setting the rate at 0.5 per cent of an employer's paybill. Every employer will receive a £15,000 allowance to offset against the levy — which means over 98 per cent of all employers — and all businesses with paybills of less than £3m, will pay no levy at all."

The levy, due to be introduced in April 2017, will fund £900m of apprenticeship spending and comes with a new employerled Institute for Apprenticeships, which will set standards and quality and be fully operational in time for the levy launch. according to a Department for Business, Innovation and Skills spokesperson.

Stewart Segal, Association of Employment and Learning Providers chief executive, said "large employers will be encouraged to increase their apprenticeship programmes to make the most of their levy fee."

"The levy will also apply to more businesses than we expected," he added. John Allan, national chairman for the



Federation of Small Businesses, said: "We support the decision to use payroll as a measure to determine which businesses pay the levy, as opposed to headcount.

"It recognises that not all businesses will be able to afford to pay."

Confederation of British Industry director general Carolyn Fairbairn said the levy would be a "significant extra payroll tax on business".

However, she added: "We welcome the creation of a levy board to give business a voice on how the money is spent."

The government response to its levy consultation came out the same day as the Budget and addressed the issue of existing levies operated by the Construction Industry Training Board (CITB) and Engineering Construction Industry Training Board (ECITB).



"We understand employers in sectors where a levy is already in place want clarity." it said.

"We are working with the relevant industry training boards to consult with their members ahead of the introduction of the levy on how existing arrangements will be affected and whether any changes are required."

Chris Claydon, ECITB chief executive, said: "There is still a great deal more detail our members require on how the sector will operate with two levies."

Steve Radley, director of policy at CITB, said his organisation had asked members "whether the existing levies are still needed and employers will be prepared to pay them" and "most answered yes on both counts".

Visit feweek.co.uk to read an expert piece by Mr

NEWS Whitehall uncertainty over 19+ FE loans

@JUDEBURKE77 JUDE.BURKE@FEWEEK.CO.UK

Chancellor George Osborne's extension of the FE loans system to 19 to 23-year-olds is a source of just as much uncertainty among his officials as his £360m savings plans are among sector leaders, government papers have revealed.

Mr Osborne made passing mention of the loans move in his Budget speech to MPs on Wednesday (November 25), with more details laid out in The Treasury's Spending Review and Autumn Statement Blue Book.

It explains that that "government will expand tuition fee loans to 19 to 23-year-olds at levels three and four, and 19+ year-olds at levels five and six" — but government policy costings reveal the "measure receives a 'very high' uncertainty rating".

"Given the lack of data on the demand for public funding for these courses — there is currently no public funding available for standalone level five and six qualifications and difficulties in estimating the additionality in take-up due to the measure, the estimated cost of this measure is highly dependent on judgement-based assumptions."

Government figures published last month show the total amount awarded for 24+ advanced learning loans in 2014/15 was £149m, which was 62 per cent less than the £397m allocated for the FE loans budget.

And with the failed apprentice FE loans system, widely regarded as to blame for a sharp fall in adult apprenticeship numbers under the Coalition, still fresh in FE minds, the National Institute for Adult and Continuing Education (Niace) warned of expansion consequences.

David Hughes, Niace chief executive, said: "Extending eligibility of learning loans to younger learners and to higher level learning could easily exacerbate market failures in the 24+ advanced learning loan system."

There was further uncertainty as to where £360m of adults skills "efficiencies and savings" by 2019-20 sat with the Chancellor's pledge to protect

What do we already know about FE loans? The key message is that the budget is currently grossly (62 per cent) underspent.

I calculate that the scheme could take 125,000 more students receiving loans (at £2,000 a time) without exceeding the £400m allocated to it.

The scheme is tightly controlled by the Skills Funding Agency (SFA) which caps the fees for every single level three and four qualification. So plenty of scope to expand and modify the scheme without Chancellor George Osborne getting worried.

So where next? It's unsurprising that the Chancellor has brought 19 to 23-yearolds into scope. My guess is this will happen next academic year.

The funds are there and all the systems are in place. I'm also fairly optimistic about the impact on student participation. funding for the "core adult skills participation budgets in cash terms, at $\pounds1.5$ bn".

"We will not, as many predicted, cut core adult skills funding for FE colleges" Mr Osborne told MPs.

The news appeared even more positive with a Department for Business, Innovation and Skills telling *FE Week* that funding of the loans extension would not eat into the £1.5bn.

However, the government's spending review document makes it clear that not all areas of skills funding would be protected as "savings will be made from non-participation budgets".

Dr Sue Pember, director of policy and external relations at Holex, said: "We are very pleased the government has acknowledged the importance of adult education. Of course we would like to know the detail of the proposed cuts to the non-participation budgets."

Mr Hughes said: "It's unclear which budgets are included and which aren't. What are the implications for community learning and offender learning? What's happening to learner support and additional learning support? I need more detail."

Meanwhile, the UK Commission for Employment and Skills (UKCES) will be one source of adult skills saving with a Treasury spokesperson telling *FE Week* she "believed" it would "cease" from 2016/17, although a Department for Business, Innovation and Skills spokesperson was unable to confirm whether it would survive.

Martin Doel, Association of Colleges chief executive, said: "Following a massive 28 per cent cut to the adult skills budget earlier this year we had real concerns for the future of

this essential training that provides the nation's future workforce including nurses, social care workers and construction workers.

"It is a positive step in the right direction that Mr Osborne has chosen to spare the adult skills budget.

> "Enabling 19-yearolds to access further

Spending Review and Autumn Statement 2015: policy costings

November 2015	
and the second	man

HM Governmen

education loans will also provide additional support for this vital training."

Association of Employment and Learning Providers chief executive Stewart Segal said the budget was "not as bad as some were predicting," but he too had questions.

"It appears that the overall budget of £1.5bn will be 'protected'. This may still mean that within the budget some provision will not be funded, for example, some of the co-funded vocational skills for those who are employed may be at risk," he said.

A spokesperson for the UKCES said that the Chancellor's announcement would "have a significant impact" on the organisation, but was unable to confirm what that impact would be.

The spokesperson said the UKCES was "awaiting further details" and would work with government to manage any changes.

"It would be inappropriate to comment further at this time," the spokesperson added.

See editor's comment on page 6

See page 13 for further Budget analysis by Sandra McNally, director of the Centre for Vocational Education Research at London School of Economics, and also feweek.co.uk for a piece by Shadow Skills Minister Gordon Marsden

MIKE FARMER

Education consultant, Farmer Research Associates

Will 19+ learners buy in to Chancellor George Osborne's FE loans extension?

Based on the November Statistical First Release I calculate that there are 65,000 to 70,000 19 to 23s (other than apprentices) taking level three and four qualifications.

The evidence suggests that younger students are less loan-averse than older students, so a fairly high proportion of 19 to 23s are likely to take out loans.

There are bigger uncertainties around the proposed extension to higher levels. How many level five and six students there will be is much more speculative, and depends on a number of factors, including the speed with which the new National Colleges and Institutes of Technology get off the ground, and the qualifications that they (or awarding bodies) can develop.

There are questions too about where these additional students will come from. Clearly there will be competition with universities and other conventional higher education providers.

Clarity needed over £160m savings from 16-19 funding

Sector leaders have called for clarity around funding for 16 to 19-year-old learners amid concerns over £160m of cuts outside the nowprotected national base rate.

Funding for 16 and 17-year-olds at £4,000 per learner and £3,300 for 18-year-olds will be protected in cash terms over the course of the parliament, Chancellor George Osborne announced.

But details included in the full spending review document raised the threat of cuts outside of this national base rate.

A Treasury spokesperson told *FE Week* some savings would "equate to around £160m from 2019-20 across 16-19 participation and participation support budgets which include the gradual removal of Formula Protection Funding from 2016/17".

He added: "Some savings will naturally be made due to declining 16-19 budget demographics over this Parliament."

A Department for Education spokesperson declined to comment further.

James Kewin, deputy chief executive of the Sixth Form Colleges' Association, said colleges had already known that formula protection funding would end.

"If they have to find these additional targeted savings, what will they be?" he asked.

"We look forward to seeing the finer detail of this announcement and await confirmation that there will not be reductions in other areas of 16 to 19 education such as funding for disadvantaged students or 18-year-olds."

"Maintaining the funding base rate for 16 to 19-year-olds until 2020 will be welcomed, but with declining student numbers and funding being maintained only in cash terms this will lead to a significant reduction in income to all colleges over the next four years," said Mike Cheetham, a partner at audit firm RSM.

"Perhaps this is why sixth form colleges are being given the 'option of joining a multi academy trust'."

That is probably the reason for introducing FE maintenance loans for students of higher level skills, and a planned increase in the FE loans budget.

A gradual integration of the FE and higher education loans schemes looks on the cards and this can only be for the best. The FE scheme has suffered from inadequate publicity, and having a single scheme will help in this respect.

Also needed is a relaxation of the iron grip that the SFA has on FE loans. For example, although this would not be popular, a lifting of fees cap which it currently sets. Since the Department for Business, Innovation and Skills has to cut 17 per cent of its administration costs, there are questions about whether the SFA will have the capacity to exercise its current control, or even whether it will survive to do it.





AAC IS BROUGHT TO YOU BY



AC 2016

FE WEEK ANNUAL APPRENTICESHIP CONFERENCE AND EXHIBITION 2016

ICC BIRMINGHAM | WEDNESDAY 16 - FRIDAY 18 MARCH

FOR MORE INFORMATION AND TO REGISTER VISIT FEWEEKAAC2016.CO.UK

CONFERENCE THEMES FOR AAC 2016 HAVE BEEN ANNOUNCED:

DAY ONE - 16TH

APPRENTICESHIP SYSTEM REFORM - FEES, FUNDING, LEVY AND DIGITAL VOUCHERS

DAY TWO -17TH

FROM FRAMEWORKS TO STANDARDS

DAY THREE -18TH

ASSESSMENT - PLANS, END-POINT ASSESSMENTS AND APPROVED ORGANISATIONS

WORKSHOP TOPICS WILL INCLUDE:

FEES, FUNDING, LEVY AND DIGITAL VOUCHERS | FROM FRAMEWORKS TO STANDARDS | ASSESSMENT - PLANS, END-POINT ASSESSMENTS AND APPROVED ORGANISATIONS | DEGREE APPRENTICESHIPS | ENGLISH AND MATH FOR APPRENTICES | TRAILBLAZER EMPLOYER GROUPS AND STANDARDS DEVELOPMENT | BEST PRACTICE WHEN SUB-CONTRACTING APPRENTICESHIP DELIVERY | GROUP OR APPRENTICESHIP TRAINING AGENCIES | CAREERS ADVICE OR MARKETING | INSPECTION AND AUDIT

BOOK BEFORE DECEMBER 31 TO RECEIVE 25% OFF

AAC 2016 HOST: EMILY MAITLIS BROADCASTER & JOURNALIST



SPEAKERS AND FULL AGENDA TO BE ANNOUNCED IN EARLY 2016 WOULD YOU LIKE TO SPEAK AT AAC 2016 OR HOLD A WORKSHOP? YOU CAN APPLY BEFORE

18 8.4

DECEMBER 12 ON THE AAC WEBSITE: FEWEEKAAC2016.CO.UK - CLICK ON SPEAKERS

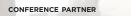


OR STRATEGIC PARTNER





CONFERENCE SPONSOR



稿

Department

for Business Innovation & Skills CONFERENCE SPONSOR

CONFERENCE SPONSOR

PEARSON



Apprenticeships

NEWS

Inspectors report marine college 'progress' with new subcontractor

@REBECCAJONES932 REBECCA.JONES@FEWEEK.CO.UK

A new subcontractor has helped grade-four distance learning provider Marine Society College of the Sea (MSCS) win Ofsted approval while FE Commissioner Dr David Collins has drawn a line under his involvement.

Dr Collins visited Lambeth-based MSCS in December last year and called for a new subcontractor after education watchdog inspectors had branded it inadequate the previous month.

Both Ofsted and the commissioner criticised the relationship the college — which has a current Skills Funding Agency (SFA) allocation of around £150k, but is otherwise learner-funded — with its distance learning subcontractor of 35 years, the National Extension College (NEC).

Dr Collins said MSCS, previously rated as good in 2009, had an "over-reliance" on NEC and had "not monitored subcontracted provision effectively", while NEC had "not met the standards required in its provision".

But Ofsted inspectors who carried out a fourth monitoring visit last month at MSCS, which offers courses including GCSEs and A-levels to professional seafarers, saw improvements since new provider Oxford Open Learning was introduced in September. The monitoring visit focused on six areas, and identified "reasonable

progress" in each and, according to the report, "those who have enrolled recently are making significant progress."

> Mark Windsor, MSSC director of lifelong learning, said: "We are delighted the Skills Minister has confirmed that the charity has made sufficient progress and therefore FE-Commissioner-led intervention is no longer needed."

A spokesperson for the Department for Business, Innovation and Skills said: "The college was removed from formal FE Commissioner intervention in October as both the FE Commissioner and officials were satisfied MSCS had made sufficient progress against Dr Collins' recommendations since the initial assessment."

The progress areas in the monitoring report included, increasing the number of learners who complete programmes, ensuring that all teaching, learning and assessment is good or better, and ensuring all learners make good progress in their studies.

However, learners enrolled before September have stayed with NEC, which came in for renewed Mark Windsor



criticism from inspectors.

"College managers have tried to work with the previous subcontractor's managers to improve the support and help for those learners making slow progress, but actions taken have not been effective," inspectors reported.

Ros Morpeth, NEC chief executive, said: "There needs to be more research to understand what a 'good outcome' means for students and especially for students who are studying independently at a distance and like the students who enrol through MSCS, working in very difficult circumstances with interrupted schedules."

Mr Windsor said the MSSC was working with both providers "focusing on the best possible outcomes for our learners and remain mindful of the significant challenge of providing distance learning to seafarers serving at sea."

Dr Nick Smith, Oxford Open Learning courses director, said: "We look forward to a long and successful relationship with MSCS."

Finances on the mend at NCN

The FE Commissioner has finished his work at New College Nottingham (NCN) after overseeing dramatic improvement with its financial position.

A spokesperson for the Department for Business, Innovation and Skills (BIS) told *FE Week* that "the intervention at NCN has ended".

Commissioner Dr David Collins' initial visit to the 20,000-learner college from February 9 to 13, was prompted by a Skills Funding Agency notice of concern over its finances.

His report published in July called for careful implementation of a "well thought out recovery plan," to be overseen by Dr Collins as NCN worked towards merging with 20,000-learner Central College Nottingham (CCN).

Dawn Whitemore, NCN principal, told *FE Week* she was delighted the college's progress had been recognised by Dr Collins.

She said: "We're on track to achieve our planned £1m surplus in 2015/2016."

Dr Collins launched an area review of FE provision for Nottingham in May, following grade three Ofsted inspection results for NCN and CCN, which prompted the merger announcement.

Both colleges confirmed that a project manager had been appointed to help oversee the merger process.

> See feweek.co.uk for an expert piece by Ms Whitemore on NCN improvements

Funding threat hangs over providers who missed topslice deadline

@PAULOFFORD PAUL.OFFORD@FEWEEK.CO.UK

The Skills Funding Agency was today looking into whether it would suspend funding for lead providers who flouted a disclosure deadline as part of a topslicing clampdown.

It said it was "undertaking compliance work" to determine whether any providers had ignored a ruling that all their management fees be published online by Monday (November 23).

The SFA warned in September that funding could be suspended where declarations were missing after the deadline — and *FE Week* checks on the websites of a number of leads with numerous subcontractors found apparent offenders.

Among those to have missed the deadline was North Hertfordshire College, which uploaded its fees a day late, while City of Bristol College was two days over.

An SFA spokesperson told *FE Week* that it was "undertaking compliance work to ensure that every lead provider that has been 'provision subcontracting' has adhered to our supply-chain fees and charges funding rules".

"If this work identifies that a lead provider has not adhered to these rules, we will take action," she added.

"We will not be disclosing information on individual providers until our compliance work is complete, which will be by the end of the calendar year."

The SFA wants information on management fees available on websites, and

to include current supply chain fees and charges policy.

It also wants the relevant weblinks provided on 2015 to 2016 subcontractor declaration forms.

It comes around nine months after an *FE Week* investigation found that providers were ignoring rules that they must publish what they charge subcontractors. And while there was compliance with rules on listing the range of fees, these were as high as 40 per cent in some instances.

But compliance with the website declaration rule has also brought its own shocks.

Figures published by the country's biggest SFA contractor and former publicly-owned provider Learndirect, which hit the deadline, showed that it top-sliced almost £50m from deals with its subcontractors in the last two years.

The figures showed that the Sheffield-based provider retained 31 per cent (£24.3m) of total funding (£77.7m) for its 73 subcontractors in 2013/14.

But management fee details on its website showed that last academic year it retained an even higher proportion — 36 per cent of total funding (£68.1m) from 75 subcontractors.

Despite being allocated £9.5m less total funding last year than in 2013/14, it maintained a £24m topslice by increasing the average management fee from 31 per cent in 2013/14 to 36 per cent last year when it earned £24.2m in management fees.



A Learndirect spokesperson told *FE Week*: "The level of charges depends on the contract being delivered and the role of the supplier in question.

"Partners have schedules outlining the fees payable to them for their role in the delivery of each contract, and these rates are published to them prior to contracting."



The 36 per cent 2014/15 topslicing figure for Learndirect is uncomfortably close to the 40 per cent SFA chief executive Peter Lauener has said he would find unjustifiable.

Mr Lauener told *FE Week* editor Chris Henwood in an exclusive interview last year that he "would find it quite hard to see a set of arrangements that would justify a 40 per cent management fee, because it's kind of obvious that what is taken as a management fee is not going to frontline education or training".

The SFA rule requiring providers to specify how much they charge subcontractors in management fees was first introduced in August last year.

A notable offender was Learndirect although the firm subsequently uploaded its 2013/14 figures before Christmas.

The rules following a long campaign against excessive top slicing by *FE Week* that was launched in the paper's pilot edition in June 2011.

An SFA spokesperson said at the time that "all colleges and other training organisations which subcontract must publish the actual funding paid and retained for each of their subcontractors in the [provider] funding years 2013 to 2014 and 2014 to 2015".

FE WEEK COMMENT

Budget bonanza or blues?

On the morning of the Budget the Guardian front page memorably predicted significant cuts to FE fundina.

Yet listening to the Chancellor that afternoon it would be easy to conclude the FE sector got an eleventh hour reprieve.

Adult funding allocations and the 16-19 funding rate is to be protected for the next four years and the 0.5 per cent apprenticeship levy by 2019-20 would be adding £900m to the annual pot.

Credit should be given to those who lobbied hard to save FE, although the surprise upturn in the macroeconomic forecasts were also clearly a contributing factor.

But cash protection still means cuts in real terms, and not everything in FE is protected.

The DfE needs to secure £160m savings in 16-19 funding and BIS has £360m to find.

Also, loans are being extended, adults skills funding is being devolved and apprenticeship allocations are replaced by a voucher system.

So lots of unanswered questions, uncertainty for all FE providers and a long way from the 'stability' our sector deserves.

FE seems to have dodged a bullet, but it may turn out to be a boomerang.

> **Chris Henwood** chris.henwood@feweek.co.uk



@FEInsights Chancellor's Autumn Budget & #SpendingReview: The Devil Is In The Detail -good news for #FE today but what's next?

@davidharbourne "Efficiencies and savings" will reduce adult skills budget by about 10% (cash). That's before inflation, NI, pensions etc. *#spendingreview*

@TheAPMG

Looking at #spendingreview and #AutumnStatement document, Department for BIS takes 17% cut to budget, #DECC 16%

@PXEducation

FE protection for adults+16-19 and tech ed loans a really unexpected plus. Good lobbying campaign from across sector+others *#spendingreview*

@elizabeth mezzo LOANS LOANS LOANS LOANS LOANS LOANS LOANS LOANS AND LOANS. #spendingreview



Corbyn bid to keep London colleges apart

@JUDEBURKE77 IIIDE BURKF@FFWFFK CO UK

Labour leader Jeremy Corbyn has tried to warn City and Islington College governors against plans to merge with Westminster Kingsway College, branding the proposals "too accepting of the government's agenda". In a letter to the board, Islington North MP Mr Corbyn said he sympathised with views put forward by college unions, including the University and College Union (UCU), about the plans.

"The proposals are too accepting of the government's agenda of area-based reviews, most likely leading to 'fewer, more resilient colleges' and a loss of jobs and courses, particularly those providing for the most marginalised," he wrote.

"As suggested by the unions, the two colleges do perhaps need to consider the wider picture of educational provision across the capital and the diverse needs of local communities."

"My front bench team will do everything we can to resist

COMMENTS

Where does your college sit in the FE Week 2015/16 adult apprenticeship allocations table?

It just shows you that there are not many truly commercial colleges out there pushing the apprenticeships business. It's no wonder the private training providers are cleaning up!

Bob Smith

Very misleading as you need to show sub contracts, success rates and 16-18 to get a true picture. Come on FE Week this is sloppy and complete the job as the info is out there.

Norman

Lots of lunch to be stolen, by the look of it!! PaulB

further attacks on the sector," he added. City and Islington College, which was rated outstanding by Ofsted when it was last inspected in 2008, and Westminster Kingsway College, which was rated good overall by Ofsted when it was last inspected in 2011, announced plans to work more closely together in July.

A consultation on a possible merger closed on November 6. A spokesperson for City and Islington College said the result was expected following a meeting of its governing body on December 9.

Both colleges declined to comment on Mr Corbyn's letter.

Meanwhile, South Worcestershire College has revealed plans to become part of the Warwickshire College Group in the latest college merger proposal to be announced.

South Worcestershire College's planned merger with the six-college Warwickshire College Group, which interim principal David Ansell calls "very much a voluntary act", is designed to ensure the longterm future of McLoughlin Andy Wilson the college.

"We're a very small college, and given the way funding was going, it has become an increasing challenge to make a small college work as an independent institution," he said. Angela Jovce, group principal of the

Warwickshire College Group, which was rated as good in April. said: "We are delighted that South Worcestershire College has chosen us as their preferred partner for a merger.

"The merger will enable a more extensive and coherent apprenticeship, further and higher education offer in Worcestershire. developed alongside employers and partners across the region."

Mr Ansell said he expected a detailed merger proposal to go to both boards of governors in February, before going out for consultation in the spring.

> He said it was "simple too early to say" what shape the merger would take or whether there would be any job losses at the college, which was rated good overall at its most recent Ofsted inspection in November 2013.

Staring into the funding abyss – Skills Minister Nick Boles paints stark picture of cuts to hit sector

Did anyone ask Boles how 37 per cent of the vote (just over 20 per cent of the electorate) can be called "a clear mandate" for further spending cuts?

Michael Woodgate

SFA warns colleges of a future without sub-contracting

How will this new scheme be audited? How can you have tiny providers getting what amounts to direct funding? This could make the Individual Learning Accounts farrago look like a picnic. Any scheme like this needs incredibly close monitoring or there *will* be massive fraud.

Steve Hewitt

I was under the impression that this was

a QUESTION in the consultation and that consequently was under review. Has this been firmly decided upon now as a definite government policy?

Matt Garvey

Further education and skills sector bodies welcome Chartered Status membership

Of course, while funding is being cut, colleges are being forced to go through the rigmarole of area reviews and FE is being cut off at the knees, what everyone really needs is this lot of old tosh. Talk about fiddling while Rome burns. I despair.

LRoding

Another example of funding not ending up where it should be — for learners

LesleyE

TOMORROW'S

TEACHING,



CI D. CI DID. CIARANA AND BURNESS FRANK FRANK FRANK 1. (11.1.(16)).(0.0).(0.0) 1,1,1,1,1,1,1,1

Technology is advancing. Computer Science is changing.

At OCR, we're bringing innovative new ways to support your teaching, keeping you ahead of the game and helping you inspire your students.

> Whether it's AS/A Level or GCSE (9-1), we provide high-quality Computer Science specifications, plus direct access to dedicated Subject Specialists, extensive free teaching resources and CPD training.

> Combined with Codio's cloud-based platform, you can release your students' inner passion for coding and really excel at delivering the new curriculum.



Keep ahead of the game and deliver Computer Science with confidence Call **01223 553998**, visit **ocr.org.uk/computerscience**



APPRENTICESHIPS WORK WITH NOCN

NOCN is a leading Awarding Organisation (AO) and an Apprenticeship Assessment Organisation (AAO).

We are experts in apprenticeships and Trailblazers and we work in partnership with FE Colleges, training providers and employers to develop innovative products and services.

Apprenticeships

NOCN has 35 high quality apprenticeship frameworks in the following sectors:

- Business Management
- Health and Social Care
- Teaching and Learning
- Security
- Retail and Logistics
- Facilities
- Food and Drink
- Construction
- Civil Engineering
- Building

Trailblazers

NOCN is developing 23 Trailblazer apprenticeships, including the formative and end-point assessments. Our partners include Laing O'Rourke with whom we have developed a Steelfixing apprenticeship, filling vital skills caps in the construction industry.

We are proud to be one of the few newly approved Apprenticeship Assessment Organisations (AAO) for the Property Maintenance Operative apprenticeship.

Flexible service

What sets NOCN apart is our flexible approach to product development, adaptable to any industry.

As experts in vocational education, apprenticeships and assessments, we welcome enquires from employers for further collaboration.



Get in touch to find out more

Call 0114 227 0500 Email apprenticeships@nocn.org.uk www.nocn.org.uk/apprenticeships



ANALYSIS Local authority apprenticeship allocations within 2015/16 adult skills budget

The exclusive front page story of edition 154 on low levels of apprenticeship delivery among colleges promised more analysis. And so while last week's edition expanded on this to feature apprenticeship allocations for all general FE colleges, this week it's the turn of local authorities (LAs).

Dr Sue Pember, director of policy and external relations at Holex, said:

"This is a very interesting table and demonstrates community learning providers are diversifying into apprenticeship provision.

"With the support of the Education and Training Foundation Future

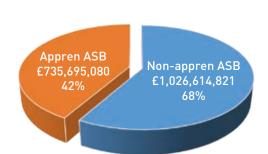
Apprenticeship development programme more providers are able to start or enhance their offer and I am confident numbers will grow.

"One thing we should watch out for is this table may not be a good indicator when reviewing the totality of an LA's commitment to apprenticeships. For example, it may have entered into a partnership with at least one external provider for the specialist vocational programmes it needs for its own staff.

Those numbers would appear on the independent provider list."

BICHMOND UPON THAMES BORDUGH COUNCIL 427,75 107 WALTAME FORST LONDON 41,97(7)/8 C53,719 75 BEDALLAKD DETER COUNCIL 423,728 423,014 98% MARTAME FORST LONDON 41,97(7)/8 C53,719 75 NORTH WEST TRAINING COUNCIL 473,140 41,442,728 4373,504 84% DEVIN COUNCIL C17,422 C13,333 15 MARTEL LONDON BORDUGH COUNCIL C771,410 C55,779 77 SLOUEN BORDUGH COUNCIL C177,422 C13,333 15 SUNDERLAND GTY HETROPOLITAN BORDUGH COUNCIL C711,410 C55,779 77 SLOUEN BORDUGH COUNCIL C277,224 C18,332 DEVIN COUNCIL C277,24 C17,333 DEVIN COUNCIL C24,45,31 C11,80,34 DEVIN COUNCIL C24,45,31 C11,80,34 DEVIN COUNCIL C24,45,31 C11,80,34 DEVIN COUNCIL C24,45,31 C11,80,44 DEVIN COUNCIL C24,45,31 C11,80,44 DEVIN COUNCIL C24,45,31 DEVIN COUNCIL						<u> </u>		
BRODAUND DISTRUCT COUNCIL £227.08 £277.08 £277.								19+ Appren %
NORTH WEST TRAINING COUNCIL C62/278 C373,04 64/24 C62/278 C702,04 C702,04 <thc702,04< th=""> C702,04 <thc702,04< td=""><td></td><td></td><td></td><td></td><td></td><td></td><td></td><td></td></thc702,04<></thc702,04<>								
EMPTIGL DIARDIN BORDURF COUNCIL T22,114 CEX,149 CEX,140 CEX,140 <thcex,140< th=""> CEX,140 <thc< td=""><td></td><td></td><td></td><td></td><td></td><td>· · · · · ·</td><td></td><td></td></thc<></thcex,140<>						· · · · · ·		
WAVELAND CONNOL C721.01 C524.470 775 SOLUME BORDOUR COUNCL C17.342 C17.								
WIGAN MERROPOLITAN BOROUGH COUNCIL 6479.30 6475.198 79% CHEMIRE WEST AND CHESTER COUNCIL 62.91.20 11% DUNCASTLAN DEROUGH COUNCIL C118.7.00 C18.7.02								
SUNDERLAND CITY METROPOLITAN BOROUGH COUNCIL C118.129 CONSTANT CONTROL LANDON BOROUGH COUNCIL C24.45.23 E18.000 114.13 DORLASTER METROPOLITAN BOROUGH COUNCIL C23.714 (150.322 69.85 00. 00.0000000000000000000000000000000000								
DINALSTER NETROPOLITAN BORDUGH COUNCIL ÉXIS.42 EVID STATUATONS EXISTENCI METROPOLITAN BORDUGH COUNCIL ÉXIS.40 EXISTENCI DISTINANTONS EXISTENCI EXISTEN				70%		£391,308	£2,952	1%
NORTHANFTONSHIRE COUNCIL (22,77,84) (56,785) (57,782) (58,785) (57,782) (58,785) (57,782) (57	SUNDERLAND CITY METROPOLITAN BOROUGH COUNCIL	£1,185,740	£785,162	66%	CROYDON LONDON BOROUGH COUNCIL	£2,445,321	£18,000	
SHEFEILD CITY COUNCIL E 4,243.77 C 232,254 595. WEST SUSSEX COUNT COUNCIL E 1,10,262 E 2,313 0% PETERBORDIGH CITY COUNCIL (72,14,74) C 533,264 955. BEXLEY LOOND NO PROUGH COUNCIL (74,14) 00 0%. COMMON COUNCIL DE THE CITY OF LLONDN (21,93,28) 6129,283 637.64 954. BIRMMENHAN CITY COUNCIL (74,31,4) 00 0%. RUTLAND COUNTY COUNCIL (21,93,28) (212,93,23) 475. BIRMMENHAN CITY COUNCIL (74,52) 00 0%. RUTLAND COUNTY COUNCIL (210,93) (422,53) 427.6 BIRMMENHAN CITY COUNCIL (54,52) 00 0%. RUTLAND RIPOLOGINAL (114,4) (52,57) 427.6 BIRMMENHAN COUNCIL (21,2,1) 0 0%. RUTLAND RIPOLOGINAL (114,2) (112,2) (114,2) (114,2) 0 0%. RUTLAND RIPOLOGINAL (114,2) (114,2) (114,2) 0 0%. RUTLAND RIPOLOGINAL (114,2) (114,2) (114,2) 0 0%.	DONCASTER METROPOLITAN BOROUGH COUNCIL	£181,129	£108,522	60%	STOCKPORT METROPOLITAN BOROUGH COUNCIL	£450,440	£1,934	0%
THE SHRIPSSHIRE COUNCIL C12,4/280 C633,648 S2% BEXLEY LONDON BORDING CUNCIL C746,149 C0 PM COMMON COUNCIL OF THE CITY OF LONDON C149,628 C654,674 S9% BERNISCHWETROPOLITAN BORDIH COUNCIL C63,051,00 C0 PK RUTLAND COUNCIL C177,000 C174,682 46% BERNISCHWETROPOLITAN BORDIH COUNCIL C63,257,20 C0 PK RUTLAND COUNCIL C130,003 C43,250 47% BERNISCHWETROPOLITAN BORDIH COUNCIL C63,227,97 C0 PK NISTOL CITY COUNCIL C14,463,11 C52,357 C32,557 C43,257 CALERALE METROPOLITAN BORDIH COUNCIL C22,279 C0 PK DARLINGTON BORDIH COUNCIL C14,421 C52,577 C37,567 C43,257 CALERALE METROPOLITAN BORDIH COUNCIL C22,279 C0 PK DARLINGTON BORDIH COUNCIL C14,721,882 C410,878 S17,877 C40,000,017 C00,001 C12,28,857 C0 PK DARLINGTON BORDIH COUNCIL C33,461 C43,479 C14,472 C0 PK C10,771 C0	NORTHAMPTONSHIRE COUNTY COUNCIL	£257,764	£150,362	58%	COVENTRY CITY COUNCIL	£2,171,503	£8,955	0%
PETERBORQUEH CITY COUNCIL E917,249 C658,659 50% BARNSLEY METROPOLITAN BORQUEH COUNCIL E84,155 E0. 0%. COMMON COUNCIL OF THE CITY OF LONDON E147,889 E127,823 47%. BRUTCOMMETROPOLITAN BORQUEH COUNCIL E34,015 60. 0%. RUTLAND COUNTY COUNCIL C370,000 E170,464 44%. BRUTCOM METROPOLITAN BORQUEH COUNCIL E34,023 60. 0%. BRAIS DECONCIL C370,000 E170,464 44%. BRUTCOM METROPOLITAN BORQUEH COUNCIL E142,224 60. 0%. BRUTCOL COUNCIL C120,773 C123,577 42%. BRUTCOM METROPOLITAN BORQUEH COUNCIL E142,243 60. 0%. ATERISTAD COUNCIL C14,431 C337,941 23%. CALDERDALE METROPOLITAN BORQUEH COUNCIL E42,242 60. 0%. CUTY OF VORK COUNCIL C144,731 C337,941 23%. CALDERDALE METROPOLITAN BORQUEH COUNCIL E42,242 60. 0%. CUTY OF VORK COUNCIL C132,852 C10,028. C40. C42,817. C10. 0%. COLVENT VOUNCIL C532,452 <td>SHEFFIELD CITY COUNCIL</td> <td>£4,049,577</td> <td>£2,332,544</td> <td>58%</td> <td>WEST SUSSEX COUNTY COUNCIL</td> <td>£1,104,802</td> <td>£3,613</td> <td>0%</td>	SHEFFIELD CITY COUNCIL	£4,049,577	£2,332,544	58%	WEST SUSSEX COUNTY COUNCIL	£1,104,802	£3,613	0%
CDMMON COUNCIL OF THE CITY OF LONDON €149,888 €25,474 50% BIRMNOHAM UTC QUUNCIL €24,385,100 0.0 0% BRADPER CITY COUNCIL €27,000 €170,422 44% BRACKNELL FORDUH COUNCIL €24,382,100 0% BRADPER CITY COUNCIL €186,503 €25,201 42% BRACKNELL FORDUH COUNCIL €24,523 €0 0% BRADRING BROUGH COUNCIL €146,431 €25,231 86% BRINTON & NOND BROUGH COUNCIL €20,437 €0 0% BARLINGTON BROUGH COUNCIL €146,431 €32,537 42% BURT METROPOLITAN BROUGH COUNCIL €22,218 €0 0% BATESHEAD COUNCIL €132,1688 €40,595 31% €ALBEROBELINE COUNCIL €23,142 €0 0% BATESHEAD COUNCIL €37,479 €123,958 €410,057 31% CALBEROBELINE COUNT COUNCIL €23,1438 €410,958 CALBEROBELINE COUNT COUNCIL €23,1438 €410,958 CALBEROBELINE COUNT COUNCIL €23,143 €440,458 E440,458 E440,458 E440,458 E440,458 E440,458 E440,458 E440,458 </td <td>THE SHROPSHIRE COUNCIL</td> <td>£1,214,780</td> <td>£633,668</td> <td>52%</td> <td>BEXLEY LONDON BOROUGH COUNCIL</td> <td>£964,149</td> <td>£0</td> <td>0%</td>	THE SHROPSHIRE COUNCIL	£1,214,780	£633,668	52%	BEXLEY LONDON BOROUGH COUNCIL	£964,149	£0	0%
BUTLAND COUNTY COUNCIL E27,1871 E170,292 47% BACTORM CTUDANDILATA BORDUGH COUNCIL E99,210 C0 0% DERAPGRE CTUTY COUNCIL E108,83 £65,291 43% BERNTLENDON BORDUGH COUNCIL £18,22,474 £63 0% DERLINGTON BORDUGH COUNCIL £19,02,173 £12,357 42% BIRISTON A HOVEN HOUNCIL £28,2274 £63 0% DERLINGTON BORDUGH COUNCIL £14,42,41 £22,313 82% BERNTLENDON IN BORDUGH COUNCIL £28,2274 £63 0% DERLINGTON BORDUGH COUNCIL £14,42,41 £22,373 15% CAMBROESHIRE COUNT COUNCIL £12,24,283 C10,002 2% COUNCIL O THE ENDOUGH COUNCIL £12,42,423 C0 0% TOWER HAMLETS LONDON BORDUGH COUNCIL £33,441 (75,497 2% COUNCIL O THE ESD ROUGH COUNCIL £24,237 C0 0% TOWER HAMLETS LONDON BORDUGH COUNCIL £33,451 (72,468 24% HALTON BORDUGH COUNCIL £24,237 C0 0% TOWER HAMLETS LONDON BORDUGH COUNCIL £33,451 (72,469 2% HALTON BORDUGH COUNCIL	PETERBOROUGH CITY COUNCIL	£910,749	£458,459	50%	BARNSLEY METROPOLITAN BOROUGH COUNCIL	£843,135	£0	0%
PRAPER CITY COUNCIL C170,000 C170,422 44% BRACKNELL FORST BORDUGH COUNCIL C14,523 C0 0% THE WILTSHIRE COUNCIL C180,838 £45,291 43% BRENT CITY COUNCIL C180,277 C0 0% DARLINGTON BRORDUGH COUNCIL C140,431 C52,231 38% BURY METGODUNCIL C62,279 C0 0% DARLINGTON BRORDUGH COUNCIL C140,431 C52,231 38% BURY METGODUNCIL C62,224 C0 0% STAFERDROSINGE COUNCIL C132,1488 C410,598 31% CAMBRIDGESINGE COUNCIL C231,422 C0 0% CITY OF DRK COUNCIL C537,703 C140,022 29% DUDLEY METROPOLITANE DROUGH COUNCIL C234,041 C37,071 C0 0% CITY OF DRK COUNCIL C537,073 C140,022 29% HALMERSWITH AN BORDUGH COUNCIL C234,041 C37,071 C0 0% DIVER FLAMELTES LONDON BORDUGH COUNCIL C533,573 C32,279 C276 MARESWITH AN BORDUGH COUNCIL C234,041 C37,073 C0 0% DIVER FLAMELT	COMMON COUNCIL OF THE CITY OF LONDON	£169,888	£85,474	50%	BIRMINGHAM CITY COUNCIL	£4,305,100	£0	0%
THE WILTSHIRE COUNCIL E105,883 E62,201 42% BRENT LOND BOROUGH COUNCIL E182,274 E0 0% BRISTOL CITY COUNCIL E129,773 CI 23,557 42% BRISTOL CITY COUNCIL E20,637 C0 0% DARLINGTON BOROUGH COUNCIL E144,441 E52,231 36% BIRY METROPOLITAN BOROUGH COUNCIL E62,279 C0 0% GATESHEAD COUNCIL C1,321,648 C410,593 31% CALDERDALE METROPOLITAN BOROUGH COUNCIL E124,241 C0 0% STAFFORDSHIRE COUNTY COUNCIL E537,730 C140,002 29% COUNCIL CITY E000NCIL E107,717 C0 0% TOWER HAMLETS LONDON BOROUGH COUNCIL E537,730 C140,002 29% COUNCIL CITY E000NCIL C240,130 C0 0% STOCKTOR/ON-TESE BOROUGH COUNCIL E538,520 C382,522 29% HALTON BOROUGH COUNCIL C148,733 C0 0% GOLDESTERSHIRE COUNTY COUNCIL C543,748 C122,246 18% HELTON BOROUGH COUNCIL C148,733 C0 0% GOLDESTERSHIRE COUNTY COUNCIL C543,748 <td>RUTLAND COUNTY COUNCIL</td> <td>£271,891</td> <td>£127,923</td> <td>47%</td> <td>BOLTON METROPOLITAN BOROUGH COUNCIL</td> <td>£99,210</td> <td>£0</td> <td>0%</td>	RUTLAND COUNTY COUNCIL	£271,891	£127,923	47%	BOLTON METROPOLITAN BOROUGH COUNCIL	£99,210	£0	0%
BRIGHTON E290,793 E123,897 4278 BRIGHTON HONGCIL E204,237 E0 0% DARLINGTON BOROUGH COUNCIL E144,431 E52,231 36% BURY METROPOLITAN BOROUGH COUNCIL C62,279 C0 0% THE NORTHWREENLAND COUNCIL E1,321,688 E410,974 32% CALDERALE METROPOLITAN BOROUGH COUNCIL C142,241 C0 0% STAFFORDSHIRE COUNTY COUNCIL E537,730 E10,002 27% COUNCIL OF THE ISLES OF SOLLY E10,771 C0 0% OTWER HAMLER COUNTY COUNCIL E537,730 E123,895 27% COUNCIL OF THE ISLES OF SOLLY E124,855 C0 0% STOCKTNO-ON-TEES BOROUGH COUNCIL E530,570 E242,239 27% HAMERSMITH AND FULHAM LONDON BOROUGH COUNCIL E128,855 C0 0% NORTH EXAND FULUAU TO COUNCIL E530,570 E242,239 27% HAMERSMITH AND FULHAM LONDON BOROUGH COUNCIL E128,855 C0 0% NORTH EXAND FULUAU TO COUNCIL E530,570 E242,239 27% HAMERSMITH AND FULHAM LONDON BOROUGH COUNCIL E128,556 0 0%	BRADFORD CITY COUNCIL	£370,000	£170,462	46%	BRACKNELL FOREST BOROUGH COUNCIL	£34,523	£0	0%
DARLINGTON BOROUGH COUNCIL E14, 631 E52, 231 35% BURK MERPOLITAN BOROUGH COUNCIL E62, 229 E0 0% THE NORTHUMBERLAND COUNCIL E1, 047, 817 E339, 961 32% CALDERDALE METROPOLITAN BOROUGH COUNCIL E122, 261 E0 0% STAFFORSHIRE COUNTY COUNCIL E132, 21, 888 E410, 55% 31% CAMBRIDGESHIRE COUNTY COUNCIL E271, 492 E0 0% STAFFORSHIRE COUNTY COUNCIL E432, 971 E123, 855 E0 0% 0% 000114 C100, 002 2%% COUNCIL E128, 855 E0 0% TOWER HAMLETS LONDON BOROUGH COUNCIL E432, 870 C00, 272, 273% HALTON BOROUGH COUNCIL E128, 855 C0 0% CIUDESTERSHIRE COUNTY COUNCIL E53, 473 C122, 640 24% HARROW CONNCIL E148, 873 C0 0% CIUDESTERSHIRE COUNTY COUNCIL E630, 472 C122, 640 24% HARROW CONNCIL E148, 973 C0 0% CIUDESTERSHIRE COUNTY COUNCIL E630, 472 C122, 640 148 HARROW CONNCIL E148, 974 C0	THE WILTSHIRE COUNCIL	£105,083	£45,201	43%	BRENT LONDON BOROUGH COUNCIL	£1,822,674	£0	0%
THE NORTHUMBERLAND COUNCIL £1,047,819 £32%,61 32% CALEERALE METROPUTAN BORUGH COUNCIL £12,24,62 £0 0% GATESHEAD COUNCIL £13,21,688 £410,556 31% CAMBRIDDESHIRE COUNCIL £291,492 £0 0% CITY OF YORK COUNCIL £432,579 £13,002 2% COUNCIL OF THE ISES OF SCILLY £10,714 £00 0% CITY OF YORK COUNCIL £33,461 (75,679) 28% DUDLEY MERPOPUITAN BOROUGH COUNCIL £240,130 £0 0% STOCKTON-ON-TEES BOROUGH COUNCIL £33,453 £22,463 24% HAARGWI LONDON BOROUGH COUNCIL £12,2657 £0 0% STOKTON-ON-TEES BOROUGH COUNCIL £13,236 £22,468 24% HAARGWI LONDON BOROUGH COUNCIL £142,557 £0 0% NORTH EXELTING INSINGE COUNTY COUNCIL £148,787 £18 £18,797 £18 £18,797 £18,873 £18 £18,797 £18,797 £18,797 £18,797 £18,797 £18,797 £14,253 114,1110000 NOROUGH COUNCIL £148,797 £14,557 17% £11,110000 NOROUGH COUNCI	BRISTOL CITY COUNCIL	£290,793	£123,557	42%	BRIGHTON & HOVE CITY COUNCIL	£20,637	£0	0%
THE NORTHUMBERLAND COUNCIL €1,047,819 £1,327,688 €41,057,819 CALEERALE METROPOLITAN BOROUGH COUNCIL €12,24,12 €0 0% GATESHEAD COUNCIL €13,27,688 €410,579 31% CAMBRIDGESHIRE COUNTY COUNCIL €291,492 €0 0% CITY OF YORK COUNCIL €33,730 €160,002 2% COUNCIL OF THE ISLES OF SCILLY €10,771 €0 0% CITY OF YORK COUNCIL €33,461 €75,679 28% MALTON BOROUGH COUNCIL €240,130 €0 0% STOCKTON-ON-TEES BOROUGH COUNCIL €33,653 €22,423 27% HAMMESTMERPOLITAN BOROUGH COUNCIL €240,130 €0 0% STOCKTON-ON-TEES BOROUGH COUNCIL €352,652 €32,452 20% HAMMESTMERPOLITAN BOROUGH COUNCIL €18,875 €0 0% NORTH EXELLINCIALISTIC COUNCIL €13,262 €12,253 €14,254 110,010 €18,973 €0 0% OUCINCIA MORTH EXELLINCIALISTIC COUNCIL €13,276 €10,274 €12,259 18% HOURSCOUNCIL €18,873 €0 0% DUCINCIK MINECOUNTY CO	DARLINGTON BOROUGH COUNCIL				BURY METROPOLITAN BOROUGH COUNCIL		£0	0%
BATESHEAD COUNCIL E1321.888 £410.596 31% CAMBRIDSENIRE COUNTY COUNCIL £91.492 £0 95% STAFFORDSHIRE COUNTY COUNCIL £637.730 £160.002 2%% COUNCIL OF THE ISLES OF SCILLY £10.771 £0 0% TOWER KOUNCIL £338.641 £75.697 28% DUDLET METROPOLITAN BOROUGH COUNCIL £122.885 £0 0% STOCKTON-ONE RESE BOROUGH COUNCIL £97.970 £42.237 27% HAITMO BOROUGH COUNCIL £122.640 2.4% HAIMRESMITI AND PULLARI NOND BOROUGH COUNCIL £128.855 £0 0% KINGSTON UPON INLL CITY COUNCIL £132.830 £02.642 20% HARRESMITI AND PULLARI NOND BOROUGH COUNCIL £168.973 £0 0% VINDON NULL CITY COUNCIL £163.632 £14.288 1%% HEREFOROSHIRE COUNCIL £163.632 0% UDTIN BOROUGH COUNCIL £64.622 £14.288 1%% HEREFOROSHIRE COUNCIL £163.632 0% UDTIN BOROUGH COUNCIL £64.623 £14.285 1%% HULINGON NOROUGH COUNCIL £11.836 60 0% <td< td=""><td></td><td></td><td></td><td></td><td></td><td>· · · · ·</td><td>£0</td><td>0%</td></td<>						· · · · ·	£0	0%
STAFFORDSHIRE COUNTY COUNCIL E557,730 £160,002 29% COUNCIL OF THE ISLES OF SCILLY £10,771 £0 9% CITY OF YORK COUNCIL £422,919 £123,895 29% DUDLET MERROPULTAN BOROUGH COUNCIL £128,885 60 9% STOCKTON-ON-TEES BOROUGH COUNCIL £236,861 675,697 29% HALTON BOROUGH COUNCIL £202,103 £0 9% STOCKTON-ON-TEES BOROUGH COUNCIL £690,435 £242,239 27% HAMERON BOROUGH COUNCIL £128,855 £0 9% PORTSMOUTH OR HULL OTY COUNCIL £156,845 £122,264 18% HERFORDSHIRE COUNTY COUNCIL £168,973 £0 9% NORTH EAST LINCOLNSHIRE COUNTY COUNCIL £662,784 £122,264 18% HILLINGON BOROUGH COUNCIL £168,973 £0 9% UTON BOROUGH COUNCIL £662,776 £37,910 18% HILLINGON BOROUGH COUNCIL £168,973 £0 9% UTON BOROUGH COUNCIL £133,0261 £233,195 18% HERFORDUTATA COUNCIL £17,135 £0 9% EAST EINING GE VORSHIRE COUNTY COUNCIL								
EITY OF YORK COUNCIL É 422,919 É 123,855 29% DUIDE Y MER ROPOLTAN BOROUGH COUNCIL É 128,855 € 0 9% TOWER HAMLETS LONDON BOROUGH COUNCIL E 99,6970 £ 242,229 2% HAITON BOROUGH COUNCIL € 124,855 € 0 9% GLOUESTERSHIRE COUNTY COUNCIL € 153,455 € 122,660 24% HARMERSMITH AND FULHAM LONDON BOROUGH COUNCIL € 142,855 € 0 9% PORTSMOUTH CITY COUNCIL € 153,455 € 122,660 24% HARMERSMITH AND FULHAM LONDON BOROUGH COUNCIL € 148,7735 € 0 9% PORTSMOUTH CITY COUNCIL € 163,435 € 144,828 19% HERFOROSHIRE COUNCIL € 164,6373 € 0 9% UORDIN BOROUGH COUNCIL € 669,972 € 122,593 18% HOULSNOW LONDON BOROUGH COUNCIL € 164,620 0 9% EUCKINGHAMAHRE COUNCIL € 669,972 € 122,593 18% HOULSNOW LONDON BOROUGH COUNCIL € 1,63,746 € 0 9% EUCKINGHAMAHRE COUNCIL € 141,675,640 € 147,849 17% KIRUEES MERFOROLTAN COUNCIL € 1,61,754 € 0 9% <td< td=""><td></td><td></td><td></td><td></td><td></td><td></td><td></td><td></td></td<>								
TOWER HANLETS LUNDON BOROUGH COUNCIL €338,461 €56,479 29% HALTON BOROUGH COUNCIL €240,130 €0 9% STOCKTON-ON-TEES BOROUGH COUNCIL €890,970 £242,239 27% HALTON BOROUGH COUNCIL €132,350 £00 0% GLOUESTERSHIRE COUNTY COUNCIL €15,28,530 £302,452 20% HARROW LONDON BOROUGH COUNCIL £182,855 £0 0% FORTSMUTH CITY COUNCIL €7,652 £14,282 10% HERTFORDSHIRE COUNCIL £168,973 £0 0% NORTH EAST LINCOLNSHIRE COUNTY COUNCIL £17,652 £14,22,59 11% HERTFORDSHIRE COUNCIL £168,973 £0 0% BUCKINBRAMSHIRE COUNTY COUNCIL £13,30,261 £23,195 18% HOUNSLOW CONNCIL £115,76 £0 0% COUNTY DURMAM COUNCIL £13,738 £14,255 11% KINCUSTUR UNDON BOROUGH COUNCIL £24,503 60 0% KENT COUNTY COUNCIL £13,756 £16,256 14% KINCUSTUR UNDON BOROUGH COUNCIL £17,713 60 0% SUTHON-DON-SEA BOROUGH COUNCIL £11,75,765								
STOCKTON-ON-TEES BOROUGH COUNCIL E890.970 E242.237 27% HAMMERSMITH AND FULHAM LONDON BOROUGH COUNCIL £937,370 £0 9% GLOUGESTERSHIRE COUNTY COUNCIL £503,435 £12,460 24% HARROW LONDON BOROUGH COUNCIL £188,973 £0 9% PORTSMUTH CITY COUNCIL £15,82530 £202,462 20% HEREFORDSHIRE COUNTCIL £458,973 £0 9% NORTH EAST LINCOLINSHIRE COUNCIL £669,972 £12,293 18% HULLINGOUNSHIRE COUNCIL £458,973 £0 9% BUCKINGHAMSHIRE COUNCIL £669,972 £12,293 18% HULLINGOUNSHIRE COUNCIL £11,05,706 £0 9% COUNTY DURHAM COUNCIL £138,738 £142,559 17% ISLE OF WIGHT COUNCIL £44,620 £0 9% COUNTY DURHAM COUNCIL £318,738 £142,559 17% ISLE OF WIGHT COUNCIL £24,620 60 9% NORTH GAST LINE COUNTY COUNCIL £23,852,75 £437,001 15% ISLE OF WIGHT COUNCIL £24,620 60 9% SOUTH HEND-ON-SEA BOROUGH COUNCIL £11,2								
GLOUGESTERSHIRE COUNTY COUNCIL €502.452 24% HARROW LONDON BOROUGH COUNCIL £162.855 £0 9% KINGSTON UPON HULL CITY COUNCIL £15.25,530 £302.452 20% HERFFORDSHIRE COUNTY COUNCIL £168.973 £0 9% PORTSMOUTH CITY COUNCIL £643.784 £12.204 18% HERFFORDSHIRE COUNTY COUNCIL £450.334 £0 9% LOTON BOROUGH COUNCIL £643.784 £12.204 18% HOUNSLOW LONDON BOROUGH COUNCIL £11.05.706 £0 9% BUCKINGHAMSHIRE COUNTY COUNCIL £643.784 £122.593 18% HOUNSLOWU LONDON BOROUGH COUNCIL £11.05.706 £0 9% BUCKINGHAMA COUNCIL £138.738 £12.597 17% ISLINGTON LONDON BOROUGH COUNCIL £343.944 £0 9% KENT COUNTY COUNCIL £256.275 £47.001 15% KINWERLES METROPOLITAN COUNCIL £17.97.13 E0 9% SOUTHEND-ON-SEA BOROUGH COUNCIL £1.147.540 £176.811 15% ELEDES TERFFORDENTY COUNCIL £2.167.976 £0 9% SOUTHEND-ON-SEA BOROUGH COUNCIL						,		
KINGSTON UPON HULL CITY COUNCIL €1,82,830 €202,422 20% HEREFORDSHIRE COUNT €1,48,73 €0 9% PORTSMOUTH CITY COUNCIL €76,652 €11,828 19% HERTFORDSHIRE COUNTY COUNCIL €450,334 €0 0% NORTH EAST LINCOLNSHIRE COUNCIL €660,772 €122,793 18% HILLINGDON LONDON BOROUGH COUNCIL €1,105,706 €0 0% BUCKINGHAMSHIRE COUNCIL €130,251 €233,195 18% ISLE OFWIGHT COUNCIL €34,202 0 0% COUNTY DURHAM COUNCIL €181,738 €142,559 17% ISLINGTON LONDON BOROUGH COUNCIL €14,620 0 0% KENT COUNTY COUNCIL €265,121 €47,631 15% KENT COUNTA COUNCIL €14,753 €142,559 17% KIRKLESE METROPOLITAN COUNCIL €15,974 €0 0% NORTH YORKSHIRE COUNTY COUNCIL €1,167,560 €176,831 15% LEEDS CITY COUNCIL €15,977 €0 0% SOTHEND-ON-SEA BOROUGH COUNCIL €1,172,4154 €160,245 14% LINCOLNSHIRE COUNCIL €13,17,449 €0								
PORTSMOLTH CITY COUNCIL E76,652 €14,828 19% HERTFORDSHIRE COUNTL €460,334 €0 9% NORTH EAST LINCOLNSHIRE COUNCIL E663,784 F122,794 18% HOUNSLOW LONDON DOROUGH COUNCIL €11,105,706 €0 9% BUCKINGHAMSHIRE COUNCIL E13,322,11 £122,593 18% HOUNSLOW LONDON BOROUGH COUNCIL €14,620 €0 9% COUNTY DURAM COUNCIL €13,324,1 £23,197 18% ISLE OF WIGHT COUNCIL €44,620 €0 9% EAST RDING OF YORKSHIRE COUNTY COUNCIL €13,524,1 £42,559 17% ISLINGTON LONDON BOROUGH COUNCIL £14,7540 €17,513 €0 9% NORTH HORKSHIRE COUNTY COUNCIL €14,7540 €163,246 17% ISLINGTON LONDON BOROUGH COUNCIL £15,77 €0 9% SOUTHEND-N-SEA BOROUGH COUNCIL €11,126,476 €163,246 15% LEEDS CITY COUNCIL €11,17,449 €0 9% MIDDLESBROUGH COUNCIL €11,126,476 €103,666 12% BROMLET LONDON BOROUGH COUNCIL €11,17,49 €0 9% NORTH A		,	,			,		
NORTH EAST LINCOLNSHIRE COUNCIL E648,784 E122,204 18% HILLINGON LONDON BOROUGH COUNCIL £710,639 £0 0% LUTON BOROUGH COUNCIL E13,30,221 £233,195 18% HOUNSLOW LONDON BOROUGH COUNCIL £14,620 £0 0% COUNTY DURHAM COUNCIL E18,738 E142,555 17% ISLINGTON LONDON BOROUGH COUNCIL £246,620 £0 0% COUNTY DURHAM COUNCIL E555,141 E545,735 £37,001 15% ISLINGTON LONDON BOROUGH COUNCIL £17,913 £0 0% NORTH YORKSHIRE COUNCIL £1,167,560 £143,730 £142,557 17% KIRKLES METROPOLITAN DONOCIL £15,756 £0 0% NORTH YORKSHIRE COUNCIL £1,167,560 £143,249 15% LEEDES CITY COUNCIL £1,37,649 £0 0% SOUTHEND-ON-SEA BOROUGH COUNCIL £1,162,424 15% LEINCOLNSHIRE COUNTY COUNCIL £1,17,449 £0 0% LEICESTERSHIRE COUNTY COUNCIL £1,124,147 £163,2426 11% LIVERPOOL CITY COUNCIL £1,17,449 £0 0% LEICESTERSHI								
BLICKINGHAMSHIRE COUNTY COUNCIL €1,30,261 £233,195 18% ISLE OF WIGHT COUNCIL £44,202 €0 9% COUNTY DURHAM COUNCIL £818,738 £142,259 17% ISLINGTON LONDON BOROUGH COUNCIL £363,084 £0 9% CAST RIDING OF YORKSHIRE COUNCIL £235,275 £437,001 15% KIRKLEES METROPOLITAN BOROUGH COUNCIL £14,97,50 £0 9% NORTH YORKSHIRE COUNTY COUNCIL £1,167,560 £17,871 E0 9% 50/07 £1145,552 £160,254 £16% £00 9% SOUTHEND-ON-SEA BOROUGH COUNCIL £1,117,462 £1145,552 £160,255 £164,864 £10,87,864 £17,971 £0 9% MIDDLESBROUGH COUNCIL £921,660 £122,197 13% LIVCRPOOL CITY COUNCIL £11,17,469 £0 9% BARKING & DAGENHAM LONDON BOROUGH COUNCIL £921,660 £122,177 13% LIVCRPOOL CITY COUNCIL £11,117,469 £0 9% WESTMINSTER COUNTY COUNCIL £35,673 £33,755 12% LAMBETH LONDON BOROUGH COUNCIL £13,786 £103,588 <td>NORTH EAST LINCOLNSHIRE COUNCIL</td> <td></td> <td></td> <td>18%</td> <td>HILLINGDON LONDON BOROUGH COUNCIL</td> <td></td> <td>£0</td> <td>0%</td>	NORTH EAST LINCOLNSHIRE COUNCIL			18%	HILLINGDON LONDON BOROUGH COUNCIL		£0	0%
COUNTY DURHAM COUNCIL É 818,738 É 142,559 17% ISLIGTON LONDON BORQUGH COUNCIL É 33,084 É 0 9% EAST RDING OF YORKSHIRE COUNCIL E 556,141 £94,999 17% KIRKLEES METROPOLITAN BORQUGH COUNCIL £17,913 £0 9% KENT COUNTY COUNCIL £1,167,540 £176,811 15% LEEDS CITY COUNCIL £13,77,64 £0 9% SOUTH SON-ON-SEA BORQUGH COUNCIL £1,127,47 £13,27,64 £0 9% LEICESTERSHIRE COUNTY COUNCIL £1,127,64 £10,245 14% LIVERPOOL CITY COUNCIL £1,11,4,49 £0 9% LICEDSTERSHIRE COUNTY COUNCIL £12,176 £133,264 £10 66 9% BARKING & DAGENHAM LONDON BORDUGH COUNCIL £12,17,64 £10 8% REDOLES LONDON BORDUGH COUNCIL £113,276 60 9% WESTMINSTER CITY COUNCIL £34,78,64 £13,76,75 12% CAMBEN LONDON BORDUGH COUNCIL £103,292 £0 9% WESTMINSTER CITY COUNCIL £34,78,64 £10,77,61 £06,857 11% NAMEHENDENDIN BOROUGH COUNCIL	LUTON BOROUGH COUNCIL	£690,972	£122,593	18%	HOUNSLOW LONDON BOROUGH COUNCIL	£1,105,706	£0	0%
EAST RDING OF YORKSHIRE COUNCIL €55,6141 €94,999 17% KIRKL EES METROPOLITAN COUNCIL €17,913 €0 0% KENT COUNTY COUNCIL €2,856,275 £437,001 15% KNOWSLEY METROPOLITAN BOROUGH COUNCIL £246,903 £0 0% SOUTHEND-ON-SEA BOROUGH COUNCIL €11,87,640 £163,249 15% LEEDS CITY COUNCIL £13,77,49 £0 0% LEICESTERSHIRE COUNTY COUNCIL £1115,562 £160,265 14% LINCOLNSHIRE COUNCIL £13,17,449 £0 0% BARKING & DAGENHAM LONDON BOROUGH COUNCIL £921,660 £122,197 13% LINCOLNSHIRE COUNCIL £1,17,449 £0 0% BARKING & DAGENHAM LONDON BOROUGH COUNCIL £921,660 £122,197 13% CAMDEN LONDON BOROUGH COUNCIL £1,17,439 £0 0% HARTLEPOOL BOROUGH COUNCIL £93,656 £103,666 12% CAMDEN LONDON BOROUGH COUNCIL £1,17,439 £0 0% BARKING & DAGENHAM LONDON DOROUGH COUNCIL £245,517 12% CAMDEN LONDON BOROUGH COUNCIL £1,17,439 £0 0% BARTLEPOOL DRORUG								
KENT COUNTY COUNCIL £2,856,275 £437,001 15% KNOWSLEY METROPOLITAN BOROUGH COUNCIL £246,903 £0 0% NORTH YORKSHIRE COUNTY COUNCIL €11,75,540 €17,68,11 15% LEEUS CITY COUNCIL €15,976 €0 0% SOUTH SOUGH COUNCIL €11,12,552 €160,265 14% LEWIS HAM LONDON BOROUGH COUNCIL €11,117,449 €0 0% LEIEES ERSHIRE COUNTY COUNCIL €921,660 €122,197 13% LIVERPOOL CITY COUNCIL €11,119,449 €0 0% MIDDLESBROUGH COUNCIL €83,696 €103,666 12% BROMUEY LONDON BOROUGH COUNCIL €11,119,449 €0 0% REDCAR AND CLEVELAND BOROUGH COUNCIL €245,696 €13,675 13% LAMBETH LONDON BOROUGH COUNCIL €103,292 €0 0% VESTMINSTER CITY COUNCIL €285,623 €33,375 12% LAMBETH LONDON BOROUGH COUNCIL €262,624 €0 0% VESTMINSTER CITY COUNCIL €3,078,624 €30,078 €34,786,727 12% CAMDEN LONDON BOROUGH COUNCIL €20,72,336 €0 0% <						,		
NORTH YORKSHIRE COUNTY COUNCIL £1,167,540 £176,811 15% LEEDS CITY COUNCIL £1,5976 £0 0% SOUTHEND-ON-SEA BOROUGH COUNCIL £1,124,167 £163,249 15% LEWISHAM LONDON BOROUGH COUNCIL £1,37,649 £0 0% LEICESTERSHIRE COUNTY COUNCIL £1,115,562 £160,265 14% LINCOLNSHIRE COUNTY COUNCIL £1,119,449 £0 0% BARKING & DAGENHAM LONDON BOROUGH COUNCIL £921,660 £122,197 13% LIVERPOOL CITY COUNCIL £1,119,449 £0 0% BARKING & DAGENHAM LONDON BOROUGH COUNCIL £921,660 £122,197 13% LIVERPOOL CITY COUNCIL £113,292 £0 0% WESTMINSTER CITY COUNCIL £23,673 £35,375 12% LAMBETH LONDON BOROUGH COUNCIL £103,264 £0 0% WESTMINSTER CITY COUNCIL £5,671,455 £406,857 11% MANCHESTER CITY COUNCIL £2,072,934 £0 0% SOUTH TYNE COUNCIL £1,176,007 £122,357 10% OLDHAM METROPOLITAN BOROUGH COUNCIL £40,231 £0 0% SOUTH TYNESI						,		
SOUTHEND-ON-SEA BOROUGH COUNCIL £1,124,167 £163,249 15% LEWISHAM LONDON BOROUGH COUNCIL £1,317,649 £0 0% LEICESTERSHIRE COUNTY COUNCIL £1,115,552 £160,255 14% LINCOLNSHIRE COUNTY COUNCIL £221,761 £0 0% BARKING & DAGENHAM LONDON BOROUGH COUNCIL £921,660 £102,197 13% LIVERPOOL CTV COUNCIL £111,949 £0 0% BARKING & DAGENHAM LONDON BOROUGH COUNCIL £834,596 £103,664 12% BROMLEY LONDON BOROUGH COUNCIL £111,949 £0 0% HARTLEPOOL BOROUGH COUNCIL £834,596 £103,664 12% BROMLEY LONDON BOROUGH COUNCIL £103,292 £0 0% WESTMINSTER CITY COUNCIL £245,623 £35,375 12% LAMBETH LONDON BOROUGH COUNCIL £626,224 £0 0% VAKEFIELO CITY COUNCIL £1,176,607 £122,377 10% NEWHAM LONDON BOROUGH COUNCIL £13,07,84 £20 0% SOUTH TYNESIDE COUNCIL £1,420,724 £114,976 8% READING BOROUGH COUNCIL £14,075,78 £0 0% NO						,		
LEICESTERSHIRE COUNTY COUNCIL É1,115,562 É160,265 14% LINCOLNSHIRE COUNTY COUNCIL É221,761 £0 0% MIDDLESBROUGH COUNCIL É921,660 £122,17 13% LIVERPOOL CITY COUNCIL £1,119,449 £0 0% BARKING & DAGENHAM LONDON BOROUGH COUNCIL £834,596 £103,666 12% BROMLEY LONDON BOROUGH COUNCIL £1,119,449 £0 0% BARKING & DAGENHAM LONDON BOROUGH COUNCIL £417,086 £51,727 12% CAMDEN LONDON BOROUGH COUNCIL £03,292 £0 0% WESTMINSTER CITY COUNCIL £285,232 £33,75 12% LAMBETH LONDON BOROUGH COUNCIL £26,284 £0 0% WESTMINSTER CITY COUNCIL £3,67,165 £606,857 11% NEWHAM LONDON BOROUGH COUNCIL £2,072,936 £0 0% SUPTOVINCIUNCIL £3,17,854 £326,325 11% NEWHAM LONDON LOUNCIL £3,48,624 £0 0% SOUTH TYNESIDE COUNCIL £1,176,607 £122,357 10% OLDHAM METROPOLITAN BOROUGH COUNCIL £4,1251 £0 0% SOUTH TYNESIDE COUNCIL <td></td> <td></td> <td></td> <td></td> <td></td> <td>,</td> <td></td> <td></td>						,		
BARKING & DAGENHAM LONDON BOROUGH COUNCIL £834,596 £103,666 12% BROMLEY LONDON BOROUGH COUNCIL £711,839 £0 0% REDCAR AND CLEVELAND BOROUGH COUNCIL £417,086 £11,727 12% CAMDEN LONDON BOROUGH COUNCIL £103,292 £0 0% MARTLEPOL BOROUGH COUNCIL £285,623 £35,375 12% LAMBETH LONDON BOROUGH COUNCIL £2,072,936 £0 0% WESTMINSTER CITY COUNCIL £3,017,854 £326,325 11% NEWHAM LONDON BOROUGH COUNCIL £3,478,624 £0 0% WAKEFIELD CITY COUNCIL £1,176,607 £122,357 10% OLDHAM METROPOLITAN BOROUGH COUNCIL £1,305,588 £0 0% SOUTH TYNESIDE COUNCIL £1,420,724 £114,976 8% READING BOROUGH COUNCIL £461,251 £0 0% NORFOLK COUNTY COUNCIL £1,420,724 £113,773 8% REDBRIDGE LONDON BOROUGH COUNCIL £66,515 £0 0% NEWCASTLE UPON TYNE CITY COUNCIL £1,976,580 £133,765 7% SEFTON METROPOLITAN BOROUGH COUNCIL £72,577 £0 0%								
REDCAR AND CLEVELAND BOROUGH COUNCIL £417,086 £51,727 12% CAMDEN LONDON BOROUGH COUNCIL £103,292 £0 0% HARTLEPOOL BOROUGH COUNCIL £285,623 £35,375 12% LAMBETH LONDON BOROUGH COUNCIL £626,284 £0 0% WEST BRICTY COUNCIL £5567,165 £606,857 11% NEWHAM LONDON BOROUGH COUNCIL £2,072,936 £0 0% WAKEFIELD CITY COUNCIL £3,017,854 £326,325 11% NEWHAM LONDON BOROUGH COUNCIL £1,305,588 £0 0% SOUTH TYNESIDE COUNCIL £1,176,607 £122,357 10% OLDHAM METROPOLITAN BOROUGH COUNCIL £4,1251 £0 0% NORFOLK COUNTY COUNCIL £1,420,724 £114,976 8% READING BOROUGH COUNCIL £4,61,251 £0 0% NORFOLK COUNTY COUNCIL £1,940,580 £133,765 7% SEFTON METROPOLITAN BOROUGH COUNCIL £79,517 £0 0% NEWCASTLE UPON TYNE CITY COUNCIL £1,940,580 £133,765 7% SEFTON METROPOLITAN BOROUGH COUNCIL £79,517 £0 0% NORTH TYNESIDE ME	MIDDLESBROUGH COUNCIL			13%	LIVERPOOL CITY COUNCIL	£1,119,449	£0	0%
HARTLEPOOL BOROUGH COUNCIL £285,623 £35,375 12% LAMBETH LONDON BOROUGH COUNCIL £626,284 £0 0% WESTMINSTER CITY COUNCIL £5,567,145 £606,857 11% NEWHAM LONDON BOROUGH COUNCIL £2,072,936 £0 0% ESSEX COUNTY COUNCIL £3,017,854 £326,325 11% MANCHESTER CITY COUNCIL £1,305,588 £0 0% WAKEFIELD CITY COUNCIL £1,176,607 £122,357 10% OLDHAM METROPOLITAN BOROUGH COUNCIL £1,305,588 £0 0% SOUTH TYNESIDE COUNCIL £1,420,724 £114,976 8% READING BOROUGH COUNCIL £461,251 £0 0% NORFOLK COUNTY COUNCIL £2,217,291 £173,793 8% REDBRIDGE LONDON BOROUGH COUNCIL £98,615 £0 0% NEWCASTLE UPON TYNE CITY COUNCIL £1,965,80 £133,755 7% SEFTON METROPOLITAN BOROUGH COUNCIL £72,577 £0 0% NARTH TYNESIDE METROPOLITAN BOROUGH COUNCIL £1,976,880 £13,755 7% SEFTON METROPOLITAN BOROUGH COUNCIL £72,577 £0 0% NORTH TY	BARKING & DAGENHAM LONDON BOROUGH COUNCIL			12%	BROMLEY LONDON BOROUGH COUNCIL		£0	
WESTMINSTER CITY COUNCIL £5,567,165 £600,857 11% NEWHAM LONDON BOROUGH COUNCIL £2,072,936 £0 0% ESSEX COUNTY COUNCIL £3,017,854 £326,325 11% MANCHESTER CITY COUNCIL £3,478,624 £0 0% WAKEFIELD CITY COUNCIL £1,176,607 £122,357 10% OLDHAM METROPOLITAN BOROUGH COUNCIL £1,305,588 £0 0% SOUTH TYNESIDE COUNCIL £1,420,724 £113,773 8% READING BOROUGH COUNCIL £461,251 £0 0% NORFOLK COUNTY COUNCIL £2,217,221 £173,773 8% REDBRIDGE LONDON BOROUGH COUNCIL £986,615 £0 0% WEST BERKSHIRE COUNCIL £1,976,580 £133,755 7% SEFTON METROPOLITAN BOROUGH COUNCIL £72,577 £0 0% NORTH TYNESIDE METROPOLITAN BOROUGH COUNCIL £1,724,285 £107,191 6% SOUTHAMPTON CITY COUNCIL £472,679 £0 0% NORTH TYNESIDE METROPOLITAN BOROUGH COUNCIL £1,970,344 £81,975 4% SUTHAMPTON CITY COUNCIL £72,574 £0 0% DERBYSHIRE COUN								
ESSEX COUNTY COUNCIL £3,017,854 £326,325 11% MANCHESTER CITY COUNCIL £3,478,624 £0 0% WAKEFIELD CITY COUNCIL £1,176,607 £122,357 10% OLDHAM METROPOLITAN BOROUGH COUNCIL £1,305,588 £0 0% SOUTH TYNESIDE COUNCIL £1,420,724 £114,976 8% READING BOROUGH COUNCIL £461,251 £0 0% WEST BERKSHIRE COUNCIL £2,217,291 £173,793 8% REDBRIDGE LONDON BOROUGH COUNCIL £986,615 £0 0% WEST BERKSHIRE COUNCIL £1,996,580 £133,765 7% SEFTON METROPOLITAN BOROUGH COUNCIL £72,577 £0 0% NEWCASTLE UPON TYNE CITY COUNCIL £1,996,580 £133,765 7% SEFTON METROPOLITAN BOROUGH COUNCIL £72,577 £0 0% NORTH TYNESIDE METROPOLITAN BOROUGH COUNCIL £1,724,285 £107,191 6% SOUTHAMPTON CITY COUNCIL £472,679 £0 0% NORTH TYNESIDE METROPOLITAN BOROUGH COUNCIL £1,910,344 £81,975 4% SUITHWARK LONDON BOROUGH COUNCIL £75,294 £00 0%								
WAKEFIELD CITY COUNCIL £1,176,607 £122,357 10% OLDHAM METROPOLITAN BOROUGH COUNCIL £1,305,588 £0 0% SOUTH TYNESIDE COUNCIL £1,420,724 £114,976 8% READING BOROUGH COUNCIL £461,251 £0 0% NORFOLK COUNTY COUNCIL £2,217,291 £173,793 8% REDBRIDGE LONDON BOROUGH COUNCIL £986,615 £0 0% WEST BERKSHIRE COUNCIL £61,515 £4,590 7% ROTHERHAM BOROUGH COUNCIL £77,517 £0 0% NEWCASTLE UPON TYNE CITY COUNCIL £1,996,580 £133,765 7% SEFTON METROPOLITAN BOROUGH COUNCIL £72,577 £0 0% NORTH TYNESIDE METROPOLITAN BOROUGH COUNCIL £1,724,285 £107,191 6% SOUTHWARK LONDON BOROUGH COUNCIL £84,033 £0 0% NORTH TYNESIDE METROPOLITAN BOROUGH COUNCIL £890,405 £55,316 6% SOUTHWARK LONDON BOROUGH COUNCIL £472,679 £0 0% NORTH LINCOLNSHIRE COUNCIL £1,910,344 £81,975 4% SUFFOLK COUNTY COUNCIL £77,230 £0 0% DERBY								
SOUTH TYNESIDE COUNCIL £1,420,724 £114,976 8% READING BOROUGH COUNCIL £461,251 £0 0% NORFOLK COUNTY COUNCIL £2,217,291 £173,793 8% REDBRIDGE LONDON BOROUGH COUNCIL £986,615 £0 0% WEST BERKSHIRE COUNCIL £61,515 £4,590 7% ROTHERHAM BOROUGH COUNCIL £79,517 £0 0% NEWCASTLE UPON TYNE CITY COUNCIL £1,996,580 £133,765 7% SEFTON METROPOLITAN BOROUGH COUNCIL £72,577 £0 0% WALSALL METROPOLITAN BOROUGH COUNCIL £1,724,285 £107,191 6% SOUTHAMPTON CITY COUNCIL £84,033 £0 0% NORTH TYNESIDE METROPOLITAN BOROUGH COUNCIL £1,910,344 £89,405 £55,316 6% SOUTHWARK LONDON BOROUGH COUNCIL £472,679 £0 0% NORTH LINCOLNSHIRE COUNCIL £57,298 £28,420 5% ST HELENS METROPOLITAN BOROUGH COUNCIL £472,679 £0 0% DERBYSHIRE COUNCIL £1,910,344 £81,975 4% SUFFOLK COUNCIL £974,230 £0 0% HAVERIN								
NORFOLK COUNTY COUNCIL £2,217,291 £173,793 8% REDBRIDGE LONDON BOROUGH COUNCIL £986,615 £0 0% WEST BERKSHIRE COUNCIL £61,515 £4,590 7% ROTHERHAM BOROUGH COUNCIL £79,517 £0 0% NEWCASTLE UPON TYNE CITY COUNCIL £1,996,580 £133,765 7% SEFTON METROPOLITAN BOROUGH COUNCIL £72,577 £0 0% WALSALL METROPOLITAN BOROUGH COUNCIL £1,724,285 £107,191 6% SOUTHAMPTON CITY COUNCIL £84,033 £0 0% NORTH TYNESIDE METROPOLITAN BOROUGH COUNCIL £172,278 £28,420 5% ST HELENS METROPOLITAN BOROUGH COUNCIL £77,274 £0 0% NORTH LINCOLNSHIRE COUNCIL £890,405 £55,316 6% SOUTHWARK LONDON BOROUGH COUNCIL £472,679 £0 0% DERBYSHIRE COUNCIL £1910,344 £81,975 4% SUFFOLK COUNCIL £77,234 £0 0% MEDWAY COUNCIL £1,910,344 £81,975 4% SUFFOLK COUNTY COUNCIL £974,230 £0 0% HAVERING LONDON BOROUGH COUNCIL <								
NEWCASTLE UPON TYNE CITY COUNCIL £1,996,580 £133,765 7% SEFTON METROPOLITAN BOROUGH COUNCIL £72,577 £0 0% WALSALL METROPOLITAN BOROUGH COUNCIL £1,724,285 £107,191 6% SOUTHAMPTON CITY COUNCIL £84,033 £0 0% NORTH TYNESIDE METROPOLITAN BOROUGH COUNCIL £890,405 £55,316 6% SOUTHWARK LONDON BOROUGH COUNCIL £472,679 £0 0% NORTH LINCOLNSHIRE COUNCIL £575,298 £28,420 5% ST HELENS METROPOLITAN BOROUGH COUNCIL £75,294 £0 0% DERBYSHIRE COUNTY COUNCIL £1,910,344 £81,975 4% SUFFOLK COUNTY COUNCIL £974,230 £0 0% MEDWAY COUNCIL £1,910,344 £81,975 4% SUFFOLK COUNTY COUNCIL £974,230 £0 0% MEDWAY COUNCIL £1,910,344 £81,975 4% SUFFOLK COUNTY COUNCIL £974,230 £0 0% HAVERING LONDON BOROUGH COUNCIL £1,910,344 £81,975 4% SURREY COUNTY COUNCIL £329,161 £0 0% CUMBRIA COUNCIL £637,7	NORFOLK COUNTY COUNCIL				REDBRIDGE LONDON BOROUGH COUNCIL	,		
WALSALL METROPOLITAN BOROUGH COUNCIL £1,724,285 £107,191 6% SOUTHAMPTON CITY COUNCIL £84,033 £0 0% NORTH TYNESIDE METROPOLITAN BOROUGH COUNCIL £890,405 £55,316 6% SOUTHAMPTON CITY COUNCIL £472,679 £0 0% NORTH LINCOLNSHIRE COUNCIL £575,298 £28,420 5% ST HELENS METROPOLITAN BOROUGH COUNCIL £75,294 £0 0% DERBYSHIRE COUNTY COUNCIL £1,910,344 £81,975 4% SUFFOLK COUNTY COUNCIL £974,230 £0 0% MEDWAY COUNCIL £1,910,344 £81,975 4% SUFFOLK COUNTY COUNCIL £974,230 £0 0% HAVERING LONDON BOROUGH COUNCIL £566,576 £23,856 4% SURREY COUNTY COUNCIL £329,161 £0 0% HAVERING LONDON BOROUGH COUNCIL £637,758 £25,877 4% TAMESIDE METROPOLITAN BOROUGH COUNCIL £264,096 £0 0% CUMBRIA COUNTY COUNCIL £873,864 £31,448 4% WARWICKSHIRE COUNTY COUNCIL £402,848 £0 0% PLYMOUTH CITY COUNCIL	WEST BERKSHIRE COUNCIL	£61,515	£4,590	7%	ROTHERHAM BOROUGH COUNCIL	£79,517	£0	0%
NORTH TYNESIDE METROPOLITAN BOROUGH COUNCIL £890,405 £55,316 6% SOUTHWARK LONDON BOROUGH COUNCIL £472,679 £0 0% NORTH LINCOLNSHIRE COUNCIL £575,298 £28,420 5% ST HELENS METROPOLITAN BOROUGH COUNCIL £75,294 £0 0% DERBYSHIRE COUNTY COUNCIL £1,910,344 £81,975 4% SUFFOLK COUNTY COUNCIL £974,230 £0 0% MEDWAY COUNCIL £566,576 £23,856 4% SURREY COUNTY COUNCIL £329,161 £0 0% HAVERING LONDON BOROUGH COUNCIL £637,758 £25,877 4% TAMESIDE METROPOLITAN BOROUGH COUNCIL £264,096 £0 0% CUMBRIA COUNTY COUNCIL £873,864 £31,448 4% WARWICKSHIRE COUNTY COUNCIL £402,848 £0 0% PLYMOUTH CITY COUNCIL £697,438 £23,605 3% WOKINGHAM COUNCIL £1,151,704 £0 0%								
NORTH LINCOLNSHIRE COUNCIL £575,298 £28,420 5% ST HELENS METROPOLITAN BOROUGH COUNCIL £75,294 £0 0% DERBYSHIRE COUNTY COUNCIL £1,910,344 £81,975 4% SUFFOLK COUNTY COUNCIL £974,230 £0 0% MEDWAY COUNCIL £1,910,344 £81,975 4% SUFFOLK COUNTY COUNCIL £974,230 £0 0% MEDWAY COUNCIL £566,576 £23,856 4% SURREY COUNTY COUNCIL £329,161 £0 0% HAVERING LONDON BOROUGH COUNCIL £637,758 £25,877 4% TAMESIDE METROPOLITAN BOROUGH COUNCIL £264,096 £0 0% CUMBRIA COUNTY COUNCIL £873,864 £31,448 4% WARWICKSHIRE COUNTY COUNCIL £402,848 £0 0% PLYMOUTH CITY COUNCIL £697,438 £23,605 3% WOKINGHAM COUNCIL £32,536 £0 0% DERBY CITY COUNCIL £984,088 £32,910 3% WOLVERHAMPTON CITY COUNCIL £1,151,704 £0 0%								
DERBYSHIRE COUNTY COUNCIL £1,910,344 £81,975 4% SUFFOLK COUNTY COUNCIL £974,230 £0 0% MEDWAY COUNCIL £566,576 £23,856 4% SURREY COUNCIL £329,161 £0 0% HAVERING LONDON BOROUGH COUNCIL £637,758 £25,877 4% TAMESIDE METROPOLITAN BOROUGH COUNCIL £264,096 £0 0% CUMBRIA COUNTY COUNCIL £873,864 £31,448 4% WARWICKSHIRE COUNTY COUNCIL £402,848 £0 0% PLYMOUTH CITY COUNCIL £697,438 £23,605 3% WOKINGHAM COUNCIL £32,536 £0 0% DERBY CITY COUNCIL £984,088 £32,910 3% WOLVERHAMPTON CITY COUNCIL £1,151,704 £0 0%			,			,		
MEDWAY COUNCIL £566,576 £23,856 4% SURREY COUNTY COUNCIL £329,161 £0 0% HAVERING LONDON BOROUGH COUNCIL £637,758 £25,877 4% TAMESIDE METROPOLITAN BOROUGH COUNCIL £264,096 £0 0% CUMBRIA COUNTY COUNCIL £873,864 £31,448 4% WARWICKSHIRE COUNTY COUNCIL £402,848 £0 0% PLYMOUTH CITY COUNCIL £697,438 £23,605 3% WOKINGHAM COUNCIL £32,536 £0 0% DERBY CITY COUNCIL £984,088 £32,910 3% WOLVERHAMPTON CITY COUNCIL £1,151,704 £0 0%								
HAVERING LONDON BOROUGH COUNCIL £637,758 £25,877 4% TAMESIDE METROPOLITAN BOROUGH COUNCIL £264,096 £0 0% CUMBRIA COUNTY COUNCIL £873,864 £31,448 4% WARWICKSHIRE COUNTY COUNCIL £402,848 £0 0% PLYMOUTH CITY COUNCIL £697,438 £23,605 3% WOKINGHAM COUNCIL £32,536 £0 0% DERBY CITY COUNCIL £984,088 £32,910 3% WOLVERHAMPTON CITY COUNCIL £1,151,704 £0 0%								
CUMBRIA COUNTY COUNCIL £873,864 £31,448 4% WARWICKSHIRE COUNTY COUNCIL £402,848 £0 0% PLYMOUTH CITY COUNCIL £697,438 £23,605 3% WOKINGHAM COUNCIL £32,536 £0 0% DERBY CITY COUNCIL £984,088 £32,910 3% WOLVERHAMPTON CITY COUNCIL £1,151,704 £0 0%								
DERBY CITY COUNCIL £984,088 £32,910 3% WOLVERHAMPTON CITY COUNCIL £1,151,704 £0 0%								
	PLYMOUTH CITY COUNCIL				WOKINGHAM COUNCIL			
	HARINGEY LONDON BOROUGH COUNCIL	£620,151	£17,707	3%	WORCESTERSHIRE COUNTY COUNCIL	£173,058	£0	0%
MERTON BOROUGH COUNCIL £553,920 £14,606 3% EALING LONDON BOROUGH COUNCIL £86,580 £0 0% LEICESTER CITY COUNCIL £1,622,736 £32,367 2% HACKNEY LONDON BOROUGH COUNCIL £46,2723 £0 0%								
LEICESTER CITY COUNCIL £1,422,736 £32,367 2% HACKNEY LONDON BOROUGH COUNCIL £442,723 £0 0% MILTON KEYNES COUNCIL £379,625 £8,223 2% CENTRAL BEDFORDSHIRE COUNCIL £504,688 £0 0%								
CHESHIRE EAST COUNCIL £304,000 £0 0% CHESHIRE EAST COUNCIL £239,083 £0 0%		2077,023	20,220	2 /0				

All provider ASB 2015/16 allocations



Local authority ASB 2015/16 allocations Appren ASB £12,891,762 13% Non-appren ASB £88,502,357 87%

LA Region	19+ appren	19+ ASB	19+ Appren %
North East	£23,163,791	£6,068,770	26%
South East	£14,953,268	£2,374,876	16%
North West	£11,439,694	£1,245,038	11%
South West	£6,491,376	£600,077	9%
Midlands	£19,200,537	£1,466,432	8%
London	£26,145,453	£1,136,569	4%
Total	£101,394,119	£12,891,762	13%

Source: Figures from Skills Funding Agency Freedom of Information responses on 2015/16 allocations where 'council' in provider title

PROFILE



My priority was to enable people to try to develop their confidence – because lots of people can do things if their confidence is right

YOU CAN CALL ME AL

@REBECCAJONES932 REBECCA.JONES@FEWEEK.CO.UK

ith retirement beckoning, it's a time of reflection for Tribal business development manager Al Coates. But despite 41 colourful years in FE, the

humble grandfather-of-two was a difficult
subject to tie down for a profile interview.
York-based Coates had been unsure whether
his story was an interesting one, before others
not least his equally personable Tribal

not least his equally personable Tribal colleague Sandra Furby, director of learning and development, specialist learning solutions
 persuaded him otherwise.

And, with the first hour of his interview passing in the blink of an eye as the anecdotes come thick and fast (and, unhelpfully, not in any particular chronological order), it's clear those colleagues were right as the hours then ticked by with 67-year-old Coates holding court.

'You can call me Al,' had been his earlier warm introduction, and something anyone

who has met Coates will most likely also have heard.

He was born in Leeds in 1948 and grew up in the dockland town of Goole in Yorkshire, where he left the local grammar school in 1966 with a handful of O-levels and two A-levels.

"Doing A-levels meant I avoided having to stay in Goole and do what everyone who went to the secondary modern school did, which was to work on the docks," recalls Coates.

"Which wasn't a bad thing to do, but it would have taken me in a very different direction in life than the one I went."

After finishing his studies, an 18-year-old Coates had to decide what career path to follow.

He laughs and says: "I think the school PE teacher was the careers adviser in his spare time to fill his timetable — so careers guidance was poor."

Coates chose to study business at Hatfield Polytechnic (now the University of Hertfordshire) and then as he says "drifted into accountancy for being good with numbers". He then made the bold decision to walk out on accountancy as he thought he might be better off helping others learn.

Coates explains that some of his friends who went to the local secondary modern school struggled with their exams and he saw this as the motivation to get involved in teaching. He smiles as he remembers how he "walked

into Hertfordshire Education Authority in 1973 and asked to do some work for them".

"They said: 'You can't go into a secondary school because you're not qualified, but you can go into a junior school'," says Coates. So he secured a job as a year six teacher at Wormley Junior School where he taught for several months.

"That's where I met Ray Davies of The Kinks, because his two kids went there — and it kind of became quite a nice story to tell people."

It was an enjoyable initiation into the world of delivering education, but the possibilities of FE were clear to Coates even then.

"I'd never been involved personally in

FE, but it was where I thought my idea of being able to contribute in terms of widening participation and opening up opportunities for people would be," he says.

Coates studied for his PGCE in his midtwenties and went on to work in a secondary modern in York working with todays 'Neets' (young people not in education, employment or training).

"Getting into FE wasn't easy, and the way I had chosen to get into it was through teaching in a secondary school and for the city council," explains Coates.

Who then worked for York Council's Job Creation Scheme for young people out of work where he taught maths and English.

"My priority was to enable people to try to develop their confidence — because lots of people can do things if their confidence is right," he says.

"So I had that kind of liberalist approach to things, but I had a strong side to me as well as you've got to put your foot down occasionally." And he winces with recollection of a time

It's a personal thing

What's your favourite book and why? One Flew Over the Cuckoo's Nest, because it is about authority verses free spirit. I used to show it in my old liberal studies classes

What do you do to switch off from work? I like to spend time with my grandkids, Edie, aged three, and Mara who is just a year old. I also like to drink wine and watch sports — but not all at the same time

What's your biggest pet hate?


Unnecessary bureaucracy and political correctness to an excess

If you could invite anyone to a dinner party, living or dead, who would it be?

I would have a sports dinner with former English test cricketer Ian Botham, champion jockey Frankie Dettori and former Leeds United player Norman Hunter

What did you want to be when you were growing up?

I wanted to be a footballer or a cricketer, but I had to revise that choice early on. I then became reliant on the PE teacher's careers advice



Coates's staff ID when he worked at York College of Arts and Technology

when his "strong side" didn't quite work out as he had hoped and 27 students walked out of his classroom in the middle of a lesson.

"So the second week when I turned up I thought: 'I've got to change this behaviour'," he says.

"I actually put my chair under the door and sat there, effectively locking them in — and I was silly enough to think that that gave me control.

"Probably less than 20 minutes later, about three students disappeared out of a window, down a drainpipe from the first floor.

"I rushed across to the window, so they threw the door open and the rest of them disappeared through the door."

A funny anecdote from a bygone era it may be, but it also proved a tough lesson for Coates, whose next role was as a liberal and general studies teacher at York College in 1974.

"Liberal studies had a set national philosophy, which was to 'broaden the horizons' of young people who otherwise aren't getting any broadening in their educational experience," explains Coates. "So I taught apprentices on day release

and this is where probably some of the most challenging work of my working life came in."

The challenge was getting the apprentices engaged with liberal studies when enthusiasm was in short supply.

"I had gone in with a reputation, and the boss decided that: 'This guy from Goole can deal with the most difficult blokes', and I'm afraid I got lumbered with the 'ability' to do that," says Coates.

He taught day release apprentices general studies on a Friday of all days, from 7pm until 9pm of all times — which he says was not an easy task.

"The truth is, they didn't want to do it, and you really needed to try and be as imaginative and as responsive as you possibly could," says Coates.

"We didn't always win, but we did win on occasions, and it was quite rewarding."

He also taught some of the morning groups, and is open about going to the pub with them





Coates's grandchildren, Mara, aged one and Edie, three



From left: Sandra Furby, Tribal director of learning and development, Coates and Lady Helena Kennedy, president of the Helena Kennedy Foundation which this month gave the Tribal duo Ambassador's Awards for special service to FE



Coates (centre) with friends in his "hippy phase" as a student in 1968



Coates (centre with black tie) aged five in 1963

at lunch time if they showed progress.

"You wouldn't be able to do this now," he says and even recalls a student climbing up a wall to join Coates's first floor classroom so he could have a general studies lesson and join the pub group.

Coates adds: "With nearly everything I've ever done, it has been in the main hands on.

"And I don't say that people should be like that but I am quite proud of that, and it worked for me."

During his time at the college, he also taught general studies, GCSEs and A-levels to adults and became head of health and social care.

He says: "For about a year before I left York College, I'd set up distance learning in health and social care for the first time in the college, and it proved to be pretty popular."

Coates left the college at the age of 53 having decided to work with an ex-colleague on distance learning courses as part of Tribal Learning and Publishing in 2002 where he became managing director of its publishing division. He remembers "one or two organisations doing distance learning in popular areas" like health and safety, but he wanted to do health and social care courses as well.

And during his time at Tribal, the number of distance learning courses has grown from just two to 60, covering a range of subjects from business and admin to hair and beauty.

But at some, as yet undecided, point in the new year Coates will be retiring to, he says, spend more time with his grandchildren, watching Yorkshire play cricket and visiting other sporting venues.

"In the last 14 years with Tribal I have had the great pleasure and privilege to have worked with over 150 colleges, numerous training providers, awarding bodies and other partners in the sector and have always been welcomed," he says.

"Tribal has given me the opportunity to work with an amazing team at York and to create a very successful business — I will always be grateful to Tribal for supporting me."

12 🔰 @FEWEEK

EXPERTS



MONDAY, NOVEMBER 30, 2015

THE PRINCIPAL'S OFFICE

Graham Taylor is principal and chief executive at New College Swindon. He has more than 25 years' experience in further and higher education across six colleges and writes exclusively for *FE Week* on the last Monday of every month.

English and maths challenge

he national 16 to 18 A*-C pass rates in 14/15 were 35.8 per cent (38.9 per cent) for GCSE maths and 35.1 per cent (37.9 per cent) for English — a drop of 3.1pp and 2.8pp respectively on 13/14. Success rates are published soon and they'll be down too. That's because these GCSEs (and Functional Skills if entry grade is below D) are now mandatory for youngsters without the C grade.

Are pass rates around 35 per cent good enough given that after 11 years of schooling many learners didn't get the C grade and, for some, that's after several attempts?

Learner numbers rocketed across FE and schools — maths GCSE up 30 per cent to 130,979 on 13/14, English up 23 per cent to 97,163.

We have 819 learners taking GCSE English and 839 in maths it's big business for most FE colleges and 45 per cent up for us on two years ago

English and maths are vital and underpin most things we do. I've no problem with them being mandatory for everyone who hasn't reached the C grade.

So why the new tolerance rule? The retrospective tolerance rule is perverse.

We'll now lose half the funding for learners under the tolerance threshold. Rumour has it that the sector (all post-16 provision — school sixth forms too) would have lost £100m last year on the 100 per cent rule. Most colleges gave learners the opportunity to progress and would not sacrifice funding in such difficult financial times. Did some providers run away from the challenge just to preserve success rates?

This year we have 819 learners taking GCSE English and 839 in maths — it's big

business for most FE colleges and 45 per cent up for us on two years ago.

When you factor in mandatory Functional Skills — 700 young learners taking English and the same number taking maths at level two or below and the high numbers of adults taking (free) English and maths then this reduced our overall college success rate by 1.6pp.

Fortunately we improved the rest of our work but we still ended up on 86.1 per cent — 0.8pp below last year. And 100 per cent of our learners who needed to be were on programme, but some simply refused to engage. Most colleges who played by the rules will report a fall.

By the way, I wish we could charge adults — 'skin in the game' improves retention, but we'll always waive fees for the needy.

I'm a fan of giving learners different routes to stardom. For example, the pilot core maths syllabus is a good 'applied' alternative to the standard maths A-level.

What's wrong with having an applied/ employer-approved alternative level two maths syllabus, keeping the same standard and rigour as the GCSE? The Functional Skills level two should be a level two and not a grade D.

The FE sector excels in second chance and provision that is different to school. Don't assume that school leavers have plateaued in their learning. We can add value. Or are we just looking to duck a challenge?

Others say yes, we can motivate disenchanted learners if we try new and different ways of teaching and show that the content and learning is relevant — essential life skills — then we're in with a chance. We have to change learner (and staff) mindsets from 'have to' to 'want to'.

Make sure every teacher knows the English and maths syllabi so that they can include and reference in their own subjects. Do lots of staff CPD and use on-line learning materials to complement (not replace) the teacher there's some great stuff out there.

Get your inspirational teachers to run sessions to multiple groups — their enthusiasm will rub off on more learners.

And make the subjects fun — reduce the fear factor. Work with schools to offer struggling 14-year-olds a three-year GCSE programme with the final year at college.

Schools need to recognise that FE can help learner progress. If you have any bright ideas to raise achievements to Shanghai levels let me know. We've got to get this right. We owe it to our learners and their career prospects.



Leading the ILP way on new short inspections

Hull Business Training Centre this month because the first FE and skills independent learning provider to undergo Ofsted's new short inspection. Johanna Rudd describes the experience.

Q 2010 so we thought we might get the call before the new inspection methodologies and common inspection framework (Cif) came in.

It was mixed emotions for us when we passed September 1. There was obvious delight at the prospect of a short inspection, but also fear that this may result in two inspections — one short and one full — in the space of 15 working days.

Two inspections in that short time frame could be detrimental to a small business, not to mention the mental strain it could put our staff under. The new Cif was also a concern as we had no past reports to read to obtain a better understanding.

As we approached the end of the contract year, we did start to self-assess against the new Cif and the first draft of the selfassessment report (SAR) was produced. In August, the two owners of HBTC

simulated an inspection to test the validity of the new SAR. It was also good experience for our staff that hadn't been part of an inspection before, as it reduced some of the fear associated with inspection.

The initial call with the lead took on a very similar format to previous inspections. The only real difference was that the lead inspector informed us of their key lines of enquiry, which were based upon our last inspection (both areas for improvement and strengths), areas identified from our most recently uploaded SAR and other areas such as Specification of Apprenticeship Standards for England (SASE) requirements.

This was our first short notice inspection so there seemed a lot to do in a very small timeframe — we had to collate all of the required information such as timetables, documentation etc. We also had to plan who from our organisation would be best to speak to the inspectors about each line of enquiry, which was difficult for us. As we are a small provider, this mainly involved two people which across only a two-day window was very difficult to fit in. This was made worse as the lead was keen for the inspectors to have the majority of these discussions on the first day so that they could start to formulate their thoughts and explore further the next day, plus anything else that might be emerging.

We prepared some notes that could be used for reference during these discussions — which after jumping from one line of enquiry straight to another through the day, proved invaluable.

I think the biggest surprise was how much the inspectors actually achieved in the two days. They visited a number of workplaces, spoke to a good number of learners and employers, held focus groups with a range of our staff and learners, observed a range of lessons and workbased activity, reviewed a variety of documentation and evidence — and that was on top of the in-depth discussions on the lines of enquiry with key staff.

It definitely felt that they didn't really gain any less evidence within the two days, than they would've done in four days. This did take its toll on our staff, including myself, and I would imagine that it also took its toll on the inspectors too.

The biggest surprise was how much the inspectors actually achieved in two days

Despite this, as the interruption was contained to just two days it was easier for everyone to mentally deal with, and for the business to recover from the disruption afterwards. Also because it was so thorough, we did feel confident that they got to learn enough about us to make informed judgements.

However, after feeling very fortunate to have had a short inspection, this did turn into a vague sense of surprising disappointment. The inspectors identified some excellent practice during the inspection, and we are left wondering what a full report might have looked like for us against the new Cif, as opposed to the letter you get after a short inspection.

FEWEEK.CO.UK

EXPERTS

Sandra McNally considers the possible impact of Chancellor George Osborne's November 25 Budget.

he Spending Review has brought good news to FE (at least relative to expectations).

Highlights include a commitment to protect the budget for 16 to 19-year-olds in cash terms; an apprenticeship levy on large employers, with a commitment to spend £2.5bn in England by 2020; increased availability of loans for individuals who want to pursue higher levels of vocational education.

FE leaders must be breathing a sigh of relief. However, what matters to the economy is not how particular institutions fare but what all this means for potential learners. Let's look at funding for 16 to 19-year-olds and apprenticeships.

Research tells us that the level of expenditure matters for outcomes (other things equal). Therefore a cut of expenditure in real terms has potential negative consequences for learner outcomes (although much depends on how this is managed). Furthermore, there is not a level playing

field for post-16 provision. For the same course offerings (for example A-levels), students are probably better

resourced in schools than in FE colleges because schools can cross-subsidise their sixth form students from their overall budget (much of which is protected in real terms).

Also, arguably FE colleges have a tougher task with regard to post-16 provision because an increasing amount of this is remedial,



SANDRA MCNALLY Director of the Centre for Vocational Education

Research, London School of Economics

Good news in Budget — but what does it mean for learners?

given that learners have to achieve minimum standards in English and maths.

Those who have struggled up to the age of 16 with these subjects are not necessarily easy to teach. The extent to which actual resources per student differs across institutions also matters for the social mobility agenda: a higher share of post-16 learners pursuing non A-level options come from disadvantaged backgrounds.

The increased availability of apprenticeships will benefit young learners provided they are in a position to access them and provided they are of high quality (and seen to be such by whole groups of employers).

In the last few years, we have seen a dramatic increase in apprenticeship numbers, but many of them have been older workers (and a very low percentage have been under 18 years of age). Presumably, employers are not incentivised to recruit young people that are not in some sense 'work ready', finding it easier to train more experienced workers. If apprenticeships are to become a more central part of the gateway to employment for young people, then the pre-apprenticeship phase of education cannot be underestimated. Part of this involves clearer progression pathways for young people.

While the availability of extra funding for apprenticeships is laudable, the efficacy depends on how this is used. The Chancellor has acknowledged concerns about quality and another announcement refers to a new employer-led body which will have an important role in the administration of the new system.

In addition to quality, a major issue is the extent to which additional funds stimulates additional investment in training (as opposed to a shift in training budgets). If we want to stimulate additional investment by employers, we need to understand better why some employers choose not to employ apprentices (or indeed choose not to invest in much formal training at all) — and why others do.

For example, large employers might be very confident that they will re-coup training costs because of high staff retention posttraining. They might also have the facilities for high-level on-site mentoring.

What matters to the economy is not how particular institutions fare but what all this means for potential learners

The obstacles might be greater for small employers or those in highly competitive labour markets (where poaching of trained staff is a real issue). Thus, the nature and level of government support might need to differ across types of employers.

The success of the policy will depend on getting the detail right. It should be judged by its effect on workers and productivity — and not by whether or not a numerical target is achieved.

TRIBAL

ADDRESSING THE CHALLENGES OF A CHANGING LANDSCAPE AND AREA REVIEWS

- Evidencing financial resilience Efficiency savings through IT solutions Streamlining operations Improvement in quality of provision
- Managed and Shared Services
- Transformational Change Consultancy

THRIVE.

Call 0845 3133 151 or email 'THRIVE' to sales.technology@tribalgroup.com to set up a conversation

EDITION 156

MONDAY, NOVEMBER 30, 2015

Queen's prizes handed out to four colleges

Four FE colleges, handpicked on the advice of Prime Minister David Cameron, have shared the honour of winning Queen's Anniversary Prizes, writes Rebecca Jones.

🔰 @FEWEEK

14

our FE colleges were among 21 educational organisations to be awarded Queen's Anniversary Prizes for higher and further education excellence in the 2014-16 round. The prize-winning colleges were


announced at St James' Palace on Thursday, November 19, and included, Abingdon and Witney College, Blackpool and The Fylde College, Westminster Kingsway College and Bridgwater College.

A glittering ceremony will be held at Buckingham Palace in February for the winners to receive a golden medallion and certificate signed by the Queen.

The awards, now in their eleventh round, recognised the four colleges and 17 universities for a wide range of innovative work across a spectrum of courses.

Since they were launched in 1994, a total of 211 prizes have been given to 71 universities and 40 FE colleges.

Abingdon and Witney College was





recognised this year for its unique training prestigiously."

programme for the equine industry combined with commercial breeding of thoroughbreds. Principal Teresa Kelly said: "We are

absolutely delighted to be awarded a prestigious Queen's Anniversary Prize.

"It is such an honour to be recognised in this way and truly represents the hard work. dedication and innovation of all our staff, students and employer partners in the equine industry."

Blackpool and The Fylde College earned the prize for project management in engineering to build capacity in local industries.

Principal Bev Robinson said: "We are both privileged and delighted that our partnership work with industry in the field of project management has been recognised so

She added that the "dedication shown by all teams

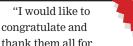
in ensuring that the discipline of project management,

which is essential to the success of very many businesses, has become increasingly valuable"

Westminster Kingsway College was honoured for delivering practical excellence in culinary and hospitality skills.

Principal Andy Wilson said: "The award of the prize to Westminster Kingsway College is one of the greatest moments in the college's long history."

He said the prize was "recognition of many staff, students and employers who have been involved with the college over the years".



their contributions in creating something of which we can be so proud," he added.

Bridgwater College received its prize for skills training for regional business and new energy investment.

Principal Mike Robbins said the prize was "the ultimate accolade in the education sector"

"The prize also recognises the commitment

and resolve ofour industry and community partners, who have entrusted us with their most valuable resource their current and future

workforce," he added.

The Queen's Anniversary Prizes are given out every two years to universities and colleges who submit work judged to show excellence in their course, which are chosen on the advice of the Prime Minister.

DO YOU WANT TO BE IN CAMPUS ROUND-UP?

Send your stories with pictures to campus@ feweek.co.uk including names, ages and course details of students where applicable



Young artist's icons on show

young artist's painting of Nottingham's best-known icons will be put on show at Nottingham City Council.

Internationally-renowned designer Paul Smith and literary greats DH Lawrence, Lord Byron and Alan Sillitoe all feature in 18-yearold Soniya Ahmed's striking portrait, as well as Albert Ball, the First World War fighter pilot.

Soniya is studying a BTec extended diploma in art & design at Central College Nottingham.

Her painting was commended in the visual

arts category of the Young Creative Awards earlier this year, and that is when her work was spotted by the council.

Soniya said: "I entered the awards as part of a college project and wanted to use some famous subjects, but also bring back to life those that maybe not everyone knows about.

"My previous college bought a piece of my artwork, but this is the first time that I've sold a piece of my artwork outside of college, so I'm really excited.

"It feels like I'm getting closer to my dream of becoming a famous artist."

Excellence in FE Protocol COLLEGE PLANNING MEETING Nov 15 CAN MY COLLEGE LEP* URVIVE ON ARE WE ALIGNED? ITS OWN? FLEXIBLE COLLABORATINE STAF IS MY COLLEGE WORKING MERGER? ACQUISITION AT RISK OF FEDERATION? TAKE OVER? THE FUTURE? WE FIND APPRENTICESHIPS? ENGINEERS? S OUR AGENCY A LEVELS OMALIANT? DO WE HAVE MATHS & EN LECTURERS

Recruiting the right Senior Executive to lead your college has never been so important

Take action now!

call: 0115 911 1268 email: FEManagers@protocol.co.uk

FE WEEK

horse managem Plaistow, 16, hol

ng a th



arnsley College governors have seen big changes among their senior memberships and staff.

Simon Perryman takes the position of chair from Josie Thirkell, who steps down after three-and-a-half years in the role.

Paul Jagger MBE and Ben Mansford also join the board, with Mr Jagger taking up the position of vice chair.

New chair Mr Perryman runs Perryman, Yeandle and Associates, a skills and industrial

MOVERS SHAKERS Your weekly guide to who's new and who's leaving who's leaving

strategy business, and is a member of the Sheffield City Region Skills board.

He was previously executive director of the UK Commission for Employment and Skills

and director of performance at the Sector Skills Development Agency. Mr Perryman said: "I am delighted to have

been appointed as chair of governors and have been hugely impressed by everything I have seen at the college. The fact that the college is rated outstanding is down to everyone who

studies, teaches, manages and supports its excellent work.

"I am confident that with strong leadership and governance the college is very well placed to manage any challenges that lie ahead. I am determined we will continue to do our very best for the people of Barnsley and the surrounding area."

Ms Thirkell leaves the college board after eight years, in which she also served as vice chair.

"Throughout all of my time as a governor, vice chair and chair of Barnslev College, it has been my privilege to work alongside a very dedicated and highly skilled staff team and a dynamic and professional group of governors," she said.

"The college has brought a visible difference to Barnsley town centre during this time."

New vice chair Mr Jagger is chair of



Simon Perryman







Paul Jagger



Ben Mansford

Ucas, recently became a member of the Association of Colleges' regional board and is president of Barnsley and Rotherham Chamber of Commerce.

He said: "Having worked around the further and higher education sectors for many years, I am pleased to have become vice chair of the college's board of governors

"The college is a key player is delivering high quality education within Barnsley and I look forward to being part of that process."

Mr Mansford is chief executive of Barnsley Football Club and has a varied legal background.

He said he would bring "energy and enthusiasm to the board along with my personal experiences of FE and higher education".

"The success of younger people and everyone seeking to learn new skills is paramount to the growth of Barnsley and the surrounding areas," he said. "I will seek to do all I can to drive the

college forward over the coming years." Barnsley College principal Chris Webb, who himself took up post in September, as previously reported by FE Week, said: "Their backgrounds and skill sets complement those of our existing board members who are all fully committed to supporting the senior management team and taking the college forward to the next level."

If you want to let us know of any new faces at the top of your college, training provider or awarding organisation please let us know by emailing news@feweek.co.uk

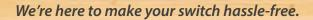
WE SUPPORT, **YOU INSPIRE**

The future of Health and Social Care teaching starts here

What will you do when GCSE, AS and A Levels in Health and Social Care are withdrawn in 2017?

The answer's right here. Our established Cambridge Nationals and Cambridge Technicals are your perfect solution and they're available now.

We provide high-quality, up-to-the-minute specifications that will inspire learning. Plus, we'll support you with a comprehensive moving pack with mapping documents, videos, live online training, model assignments and past papers.









Make the switch today at ocr.org.uk/healthandsocialcare Call our Customer Contact Centre: 02476 851509 Email us: vocational.qualifications@ocr.org.uk

Job Ref: MS 860

JUR?



Vice Principal (Learning and Achievement)

Salary: Circa £70,000 per annum

We are looking forward to the future with confidence and with high ambitions for students, apprentices and our local community.

With a new Principal, a good Ofsted Inspection report, sound finances and a total commitment towards raising student achievement, we are now seeking to appoint a Vice Principal who will be responsible for driving forward the quality of teaching and learning in the heart of Calderdale.

We are...

- · Creating an innovative and responsive curriculum aligned to the skills needs of the local and regional economy.
- Remodelling our estate to support growth in key curriculum areas.
- Building partnerships with local and national employers.

All of which will allow our students to succeed in life and in work.

You will:

· Be an ambassador for the College and be able to influence in a range of partnerships settings.

- Be the driving force behind our Ouality and Curriculum agendas.
- · Have an outstanding track record as a leader.
- Have considerable drive and be positive about change and innovation.
- Demonstrate a passion for education, and for working with students and staff to achieve their maximum potential.

If you like what you see and want to have a major role in the College's journey to become outstanding, further information is available on the College website: www.calderdale.ac.uk

For an initial confidential discussion please contact John Rees, Principal & Chief Executive, on 01422 359303 or email johnr@calderdale.ac.uk

Closing Date - 6th December 2015 Interviews will take place in January 2016



INSPIRING LEARNERS TO SUCCEED IN LIFE & IN WORK

Lancaster & Morecambe College **Quality Standards Manager**

Salary £35,429 per annum

37 hours per week

You will lead the operational management of the College's quality improvement processes in order to continuously improve standards and achieve excellence in all aspects of teaching, learning and assessment.

Interviews will take place on Wednesday, 16th December

Closing Date: Thursday, 3rd December

For more information and to apply (various formats available), please visit: www.lmc.ac.uk. In line with our commitment to sustainability, we prefer to email job packs, however if you require a job pack by post, please phone 01524 521507/email jobs@lmc.ac.uk NE ABOU All posts are subject to a DBS Disclosure in line with our policy S of safeguarding and promoting the welfare of learners.



College

ner of the University of Essey

Writtle LECTURER IN AGRICULTURE

Unqualified: £24,775 pa, pro rata

Qualified: £28,695 pa, pro rata

1x Part-time, 29.6 hours per week (0.8 FTE)

1x Full-time, 37 hours per week (1.0 FTE)

Both roles are fixed-term initially until 31 August 2016

For more information on these roles, other opportunities and Writtle College, please visit our website: www.writtle.ac.uk

Closing date: 11 December 2015. Interview date: 22 December 2015.

Writtle College strives to be an Equal Opportunities employer. All applicants who are offered employment will be subject to a criminal records check from the Disclosure and Barring Service. This college is committed to safeguarding and promoting the welfare of children and young people and expects all staff and volunteers to share this commitment.

MITRE GROU

EDUCATION | CONSULTANCY | RESEARCH

TUTOR / ASSESSOR VACANCIES

East Midlands - £22,000 - £26,000 pro rata (Part-time or Associate) Closing Date: January 12, 2015

Tutor / Assessor - Marketing

Role and Responsibilities

- Delivery of high-quality, accredited programmes in Marketing, Digital Media and Social Media
- Meet the quality assurance requirements as set by Mitre Group, the Awarding Body and the Funding Provider

Qualifications and Education Requirements

- Minimum 3 years' experience of working in marketing / digital media / social media
- Teaching / tutor qualification (e.g. PGCE, L4 Education and Training)
- Understanding of Marketing Principles and up to date experience of Digital Media software and Social Media platforms
- Microsoft Office skills

Preferred Skills

- NVQ Assessor qualification (e.g. A1, TAQA)
- Experience of working with Government funded programmes
- Minimum GCSE A-C in English and Maths

Tutor / Assessor - Business Skills

Role and Responsibilities

- Delivery of high-quality, accredited programmes in Business Skills including Customer Service, Business Administration, Contact Centre and Team Leading
- Meet the quality assurance requirements as set by Mitre Group, the Awarding Body and the Funding Provider

Qualifications and Education Requirements

- Minimum 3 years' experience of working at a managerial or supervisory role within business
- Teaching / tutor qualification (e.g. PGCE, L4 Education and Training)
- Experience and up to date understanding of customer service, administration and business principles
- Microsoft Office skills

Preferred Skills

- NVQ Assessor qualification (e.g. A1, TAQA)
- Experience of working with Government funded programmes
- Minimum GCSE A-C in English and Maths

To apply, email jobs@mitregroup.co.uk with a CV and covering letter

Ofsted



Principal £competitive salary plus relocation, St Helens

With 2,100 students drawn from 40+ secondary schools across Merseyside, Cheshire and Lancashire, Carmel College is an inclusive Catholic Sixth Form College that welcomes students of all faiths and backgrounds. Recently ranked as the top Sixth Form College in the country for student progress by ALPS, the College operates from a single campus which has seen £23m of investment and provides an outstanding place of learning. Our mission is to be a centre of educational excellence, opportunity, challenge and support within a caring Christian environment. Our new Principal will lead the College to achieve continued academic excellence and provide exceptional pastoral care, whilst maintaining the ethos of the College.

With unprecedented levels of change in 16-19 education, we do not underestimate the challenges ahead and we will expect you to have experience of developing and implementing effective and sustainable strategies in response to the national agenda. You will have a successful track record of strategic leadership in an educational setting which has high academic standards, a culture of continuous improvement and effective management of resources. A collaborative, inspirational and ambassadorial leader, you will be able to bring out the best in your team, develop strong working relationships with stakeholders and have the gravitas and credibility to influence agendas at a sector level.

This post presents a significant opportunity for professional rewards in a values-driven organisation with a strong team ethic and where the student experience is at the heart of every decision. It is a requirement of this role for the postholder to be a practising Catholic.

To find out more, visit **www.carmelprincipal.co.uk** or contact Trudy Searle, Mike Galloway or Peter Ryder on **0113 287 8445**. Closing date: 3 January. Initial interviews: 11 & 12 January. Final interviews: 20 & 21 January.





MANAGER OF LEARNING SUPPORT (FULL TIME, PERMANENT)

£34,250 - £39,487

To start ASAP

We are looking to appoint a Manager of Learning Support. This will be a key role in helping us to support students' progress more effectively, increase their chance of success and help them achieve their learning goals. The successful candidate must have a level 7 certificate in assessing exam access arrangements to enable them to complete JCQ compliant exam paperwork (Form 8s) and it would desirable for the successful candidate to have the practicing certificate to complete DSA reports for university progression.

Your role will be to take a pro-active approach in supporting students, who have a wide range of learning support needs and physical health issues by providing a range of integrated, anticipatory and responsive, student centered support services to enable them to be successful during their time at Bilborough College. Experience of working with 16 to 19 year olds with learning support needs is imperative. We are keen to recruit and retain talented staff who strive to achieve excellence, in a place where individuality and success is celebrated and hard work recognised.

We are a Sixth Form College with a diverse student community. 25% of our current students are from black or minority ethnic backgrounds and we are committed to constantly adapting to meet their needs. We expect the successful candidate to have a commitment to high standards and hard work to support the curriculum in securing high quality outcomes for all students, and be able to interact effectively with students of different cultures and socio-economic backgrounds. We particularly welcome applications from black and minority ethnic candidates as they are under-represented within our staff.

The College is committed to the Children's Act and all successful appointments will be subject to Barred List and DBS clearance (formerly CRB).

This vacancy is only open to candidates who are eligible/have the right to work in the UK. Original documentation will be required as evidence.

Unfortunately, we do not accept CV's. To apply for this vacancy please visit our website **bilborough.ac.uk** (towards the bottom of the home page 'Other Links', 'Job Vacancies'), email **personnel@bilborough.ac.uk**, follow this link **https://www.hirewire.co.uk/FE/job/65405/**

or call 0115 851 5861. To request an application form in an alternative format, please contact the HR Assistant on the same number.

Closing date: Midnight on Tuesday 8th December 2015.

Interviews for shortlisted candidates will be held week commencing 14th December 2015.

OBS

Director of MIS





The Derby College Group is one of the leading and largest FE providers in the UK supporting over 26,000 learners and working in partnership with over 1800 employers each year. Our vision is to be inclusive, inspirational and innovative and our mission is to prepare individuals for the next phase of their lives.

With a record of sustained improvement in overall success rates over the last 3 years, we have ambitious plans for the future which reflect our commitment to excellence through embedding a culture of transformation, resulting in outstanding outcomes and an exceptional learning journey for all.

We boast one of the newest and most impressive estates in the country, with excellent learning facilities and, with a turnover of c£60m, the group has worked hard to improve its financial stability.

This is both an exciting and challenging role for the right candidate with the complimentary values, attitude and leadership skills to play a key role in developing our information services and systems, in order to efficiently and effectively meet the information needs of a wide range of stakeholders. You will be responsible for developing a 'best in class' MIS service through developing the team and providing reliable, comprehensive, relevant and up to date information and reporting systems.

Responsibilities will include:

- management reporting (strategic & operational) & funding returns;
- the development and maintenance of systems development & reporting systems, process and protocols
- leadership of the MIS team and delivery of service level agreements

The successful candidate will have:

- a successful track record of managing a MIS function of an FE college or training organisation or equivalent;
- knowledge and understanding of the FE sector funding methodologies
- highly effective interpersonal skills

For a job description and person specification please see the following link: **www.derby-college.ac.uk/documents/HRDocs/Director_of_Information_Services.doc** For further information about the Derby College Group or to apply for this position, please visit our website: **www.derby-college.ac.uk** For an informal discussion about this role with Mandie Stravino, CEO, please contact Katie Dourass on 01332 387440. **Closing date – 2nd December 2015**

Hugh Baird

Lecturer in Maths HB/788 £24,149 - £34,386* per annum

Hugh Baird College is a friendly, diverse and vibrant place to work where students and the local community are at the heart of everything we do. We have a reputation for providing high quality education and support for all learners and are seeking to recruit high quality maths tutors to teach GCSE maths to 16 – 19 year olds and adults.

You will have the ability to motivate and engage a range of students with inspirational and innovative approaches to mathematics and be able to deliver high quality teaching and learning using practical, real life scenarios. A level 3 maths qualification or equivalent level skills is essential together with GCSE maths specialist teaching experience.

To apply for this role please visit www.hughbaird.ac.uk or call 0151 353 4449 or e-mail vacancies@hughbaird.ac.uk. The closing date for this position is 10.00am Tuesday 1st December 2015. Interviews will be held on Tuesday 10th December 2015.

* progression beyond £28,815 subject to performance and meeting specified criteria)

Hugh Baird College, Balliol Road, Bootle, L20 7EW
www.hughbaird.ac.uk



Subject Matter Experts and Contributing Authors in Functional Skills: English and mathematics

Job Purpose:

As one of a team of vocationally qualified Subject Matter Experts (SME) and/or Contributing Authors you will have an opportunity to impart your years of knowledge, expertise and understanding in helping to develop the content of i-GVS functional skills.

You will ensure materials are of a high quality, adhere to and meet compliance objectives, and can be mapped to National Occupational Standards and Ofqual. You will liaise with our script writers and SME's to produce outstanding and robust pieces of work.

Desired Skills and Experience Duties, Responsibilities & Main Activities:

• Commitment to writing the best, dynamic, most effective materials for the Vocational Education & Training (VET) sector. Applying an innovative contextualised and creative approach to your work;

- Ensuring your materials are fully compliant with and mapped to National Occupational Standards and Ofqual. Essential:
- Recent professional experience within vocational education and delivery of level 2 Functional Skills English and mathematics;
- High level of accuracy and attention to details and ability to work independently and efficiently.
- Working from home you will be required to supply and maintain your own computer and have internet access. If necessary, you would be provided with all software required to undertake your work.

For further information or to apply for the role, please send an up-to-date CV to production@i-GVS.com or call 01923 431 734.

www.derby-college.ac.uk

skills

FULL TIME MATHS & ENGLISH TUTOR/ TEACHER - £35,000PA OTE

LOCATION: ENGLAND

Due to the outstanding successes of our work to date, we are looking to recruit a new team of 15 experienced Skills for Life tutors.

You will be delivering English and Maths from Entry Level through to Level 2, contextualised with a vocational award. Some delivery will be in the Health and Social Care sector, and therefore any experience in the H&SC sector would be an advantage but not essential. The role will be working on a peripatetic basis, delivering in your region. Willingness to travel and your own transport are essential.

ESSENTIAL CRITERIA - PLEASE DO NOT APPLY IF YOU CAN'T COMPLY:

- Full time ONLY with flexible hours
- Have achieved a recognised full teaching qualification Cert ed/ PGCE/ DTLLS or equivalent Experience in teaching English and/or Maths
- Outstanding personal written and verbal communication skills A driving license and access to your own transportation

HIGHLY DESIRED CRITERIA

- Experience of working with adult learners
- Working towards or have achieved a Level 4/5 Subject Specialist qualification in literacy and/ or Numeracy
- **Excellent ICT Skills**

The successful candidate will also be required to have a valid DBS Clearance Check. In the first instance, please send an email outlining your recent relevant experience together with your CV. NCC Skills Ltd is an Equal Opportunities Employer.

No agencies please jobs@nccskills.co.uk

www.nccskills.co.uk

Sessional Lecturer - English

£salary £18,392 - £33,170

We are looking for a Sessional Lecturer (full-time hours) to join our Cross College delivery team to deliver GCSE and Functional English.

The Role

You will be a dedicated and motivated professional ready to contribute to the development of new strategies to improve the delivery and quality of English teaching and learning for our 16-19 cohort. You will be qualified up to at least Level 3 in English, a relevant degree qualification (or equivalent) would be desirable. In addition, you will hold a recognised Level 5/6 teaching qualification (PGCE/CertEd) or will be working towards achieving this.

The Person

You will be an enthusiastic, flexible and innovative teacher with experience of delivering English, preferably in a FE context. The ideal candidate will be able to deliver both GCSE and Functional Skills English to a wide range of students. Excellent administration and interpersonal skills together with a commitment to working effectively as part of a team are also essential in this role.

Closing Date: Friday 4 December 2015 at 12:00 noon

For further details and to apply, please visit the job vacancies section of our website www.derby-college.ac.uk

MATHS AND ENGLISH JOB OPPORTUNITIES AT SOUNDSKOOL



BIG CREATIVE EDUCATION APPRENTICESHIPS TRAINING ACADEMY

BIG CREATIVE TRAINING IS RECRUITING FOR THE FOLLOWING ROLES AT OUR CENTRE IN CROUCH END. LONDON:

- PART TIME ENGLISH TUTOR

- PART TIME MATHS TUTOR

FOR MORE INFORMATION AND TO APPLY PLEASE GO TO WWW.BIGCREATIVE.EDUCATION/JOBS



BCT IS AN EQUAL OPPORTUNITIES EMPLOYER AND POSITIVELY WELCOMES APPLICATIONS FROM ALL SECTIONS OF THE COMMUNITY. WE ARE COMITTED TO SAFEGUARDING ALL LEARNERS ENROLLED ON OUR PROGRAMMES AND APPOINTMENT OF SUCCESSFUL APPLICANTS WILL BE SUBJECT TO SATISFACTORY REFERENCES BEING OBTAINED, AND AN ENHANCED DISCLOSURE AND BARRING SERVICE (DBS) CHECK.

DERBY college

MY-VOC

A new component-based vocational skills framework from NOCN

MY-VOC is a flexible framework of components, enabling employers to create specialist pathways for learners to become competent in key job roles, such as a Plasterer, Business Administrator, or Healthcare Support Worker.

Employers, colleges and training providers are able to focus learning around a range of job roles. The components give flexibility to tailor the programme of learning to meet the requirements of the job roles as identified by the employer.

Features

- 1 Flexible design for employers
- 2 Targeted at specific job roles
- **3** Large component bank
- 4 CPD-friendly, always up to date
- **5** Generic and specialist knowledge
- 6 Credit achievement accumulation
- 7 RQF levels and sizes
- 8 Supports qualifications and apprenticeships

in

EV

11

- 9 Range of assessment methods
- 10 Recognition of prior learning

Further information

If you would like to know more, call **0114 227 0500** www.nocn.org.uk/my-voc

FE Week Sudoku challenge

							_			
6	,		4		2		9		3	Di E
				4		7				E.
		9						7		
3	5				6				7	
			1	3		4	5			
4					1				9	
Г		4						2		
				1		2				
1			6		4		3		5	

Difficulty: EASY

3 b	3 by 3 box contains the numbers 1 to 9 Last Week's solutions 8 2 4 1 9 3 7 6 5									
	La	st	W	eel	k's	SO	lu	tio	ns	
	8	2	4	1	9	3	7	6	5	
		7	0	0	4	~	2	2	1	

How to play: Fill in all blank squares

making sure that each row, column and

	5	/	9	8	4	6	2	3		
	6	3	1	2	7	5	4	8	9	
	9	6	3	4	2	7	1	5	8	
	4	8	5	3	1	9	6	2	7	
	2	1	7	5	6	8	9	4	3	
	1	4	8	7	5	2	3	9	6	
	7	5	6	9	3	4	8	1	2	
	3	9	2	6	8	1	5	7	4	

Difficulty: EASY

4	9	5	3	2	6	7	8	1
7	6	1	8	4	5	2	3	9
3	8	2	1	9	7	6	5	4
2	7	3	6	1	8	4	9	5
8	5	6	4	7	9	1	2	3
9	1	4	2	5	3	8	7	6
6	3	9	7	8	1	5	4	2
5	2	7	9	6	4	3	1	8
1	4	8	5	3	2	9	6	7

Difficulty: MEDIUM

Spot the difference to WIN an FE Week mug



Spot five differences. First correct entry wins an *FE Week* mug. Text your name and picture of your completed spot the difference to 07969 166 374.

Solutions: Next week

Difficulty:

MEDIUM